

LOCTITE[®] Head Bolt & Water Jacket Sealant

May 2010

PRODUCT DESCRIPTION

LOCTITE[®] Head Bolt & Water Jacket Sealant provides the following product characteristics:

Technology	Acrylic					
Chemical Type	Dimethacrylate ester					
Appearance (uncured)	Charcoal grey gel, Free of undissolved solids ^{LMS}					
Fluorescence	Positive under UV light ^{LMS}					
Components	One component - requires no mixing					
Viscosity	Medium, thixotropic					
Cure	Anaerobic					
Secondary Cure	Activator					
Application	Threadlocking or Sealing					

LOCTITE® Head Bolt & Water Jacket Sealant is a single component anaerobic hybrid that lubricates fasteners during assembly, as well as seals the gaps between the threads. It eliminates corrosion, which can cause difficulties if further disassembly is required. LOCTITE® Head Bolt & Water Jacket Sealant locks the bolts in order to prevent premature loosening and, should the assembly need to be taken apart in the future, acts as a lubricant to ease the removal of fasteners that are through holes into water jackets. Typical applications include head bolts, waterpump bolts, thermostat housings, intake manifold bolts and temperature sensors.

TYPICAL PROPERTIES OF UNCURED MATERIAL

Specific Gravity @ 25 °C 1.12

Viscosity, Brookfield - RV, 25 °C, mPa·s (cP):

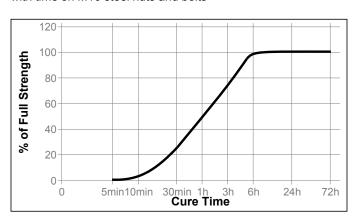
Spindle 7, speed 2.5 rpm 350,000 to 950,000

Flash Point - See MSDS

TYPICAL CURING PERFORMANCE

Cure Speed vs. Time

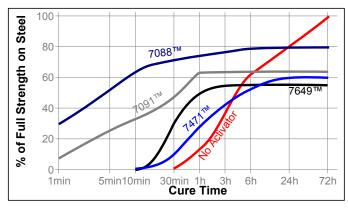
The graph below shows the breakaway strength developed with time on M10 steel nuts and bolts



Cure Speed vs. Activator

Cured for 24 hours @ 22 °C

Where cure speed is unacceptably long, or large gaps are present, applying activator to the surface will improve cure speed. The graph below shows the breakaway strength developed with time on M10 zinc dichromate steel nuts and bolts using Activator 7471™, 7649™, 7088™ and 7091™ and tested according to ISO 10964.



TYPICAL PERFORMANCE OF CURED MATERIAL Adhesive Properties

Breakaway Torque, ISO 10964, Unseated:

M10 steel nuts and bolts N·m (lb.in.) 18.6 (lb.in.) (165)

Prevail Torque @ 180°, ISO 10964, Unseated:

M10 steel nuts and bolts N·m 11.2

Breakloose Torque, ISO 10964, Pre-torqued to 5 N·m:

M10 steel nuts and bolts

N·m 28
(lb.in.) (250)

3/8 x 16 steel nuts and bolts N·m 11.4 to 30.3^{LMS} (lb.in.) (101 to 270)

Max. Prevail Torque, ISO 10964, Pre-torqued to 5 N·m:
M10 steel nuts and bolts
N⋅m 32
(lb.in.) (280)

Compressive Shear Strength, ISO 10123:

Steel pins and collars N/mm² 9 (psi) (1,330)



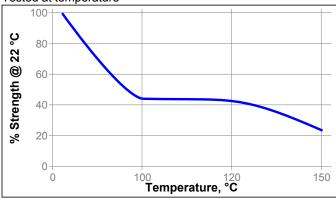
TYPICAL ENVIRONMENTAL RESISTANCE

Cured for 1 week @ 22 °C

Breakloose Torque, ISO 10964, Pre-torqued to 5 N·m: M10 zinc phosphate steel nuts and bolts

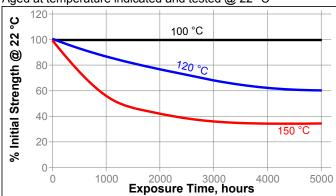
Hot Strength

Tested at temperature



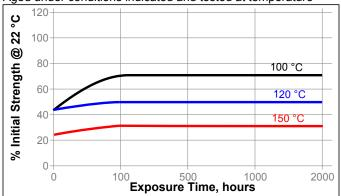
Heat Aging

Aged at temperature indicated and tested @ 22 °C



Heat Aging/Hot Strength

Aged under conditions indicated and tested at temperature



Chemical/Solvent Resistance

Aged under conditions indicated and tested @ 22 °C.

		% of initial strength			
Environment	°C	100 h	500 h	1000 h	2000 h
Motor oil	125	100	90	70	65
Unleaded gasoline	22	90	95	95	95
Brake fluid	22	100	100	115	115
Water/glycol 50/50	87	90	75	75	90
Acetone	22	85	85	85	70
Ethanol	22	100	100	100	85
E85 Ethanol fuel	22	95	95	95	95
B100 Bio-Diesel	22	100	110	110	120

GENERAL INFORMATION

This product is not recommended for use in pure oxygen and/or oxygen rich systems and should not be selected as a sealant for chlorine or other strong oxidizing materials

For safe handling information on this product, consult the Material Safety Data Sheet (MSDS).

Where aqueous washing systems are used to clean the surfaces before bonding, it is important to check for compatibility of the washing solution with the adhesive. In some cases these aqueous washes can affect the cure and performance of the adhesive.

This product is not normally recommended for use on plastics (particularly thermoplastic materials where stress cracking of the plastic could result). Users are recommended to confirm compatibility of the product with such substrates.

Directions for use:

For Assembly

- 1. For best results, clean all surfaces (external and internal) with a LOCTITE[®] cleaning solvent and allow to dry.
- If the cure speed is too slow, use appropriate activator. Please see the Cure Speed vs. Activator graph for reference. Allow the activator to dry when needed.
- 3. Shake the product thoroughly before use.
- To prevent the product from clogging in the nozzle, do not allow the tip to touch metal surfaces during application.
- 5. **For Thru Holes**, apply several drops of the product onto the bolt at the nut engagement area.
- For Blind Holes, apply several drops of the product to the lower third of the internal threads in the blind hole, or the bottom of the blind hole.
- 7. For Sealing Applications, apply a 360° bead of product to the leading threads of the male fitting, leaving the first thread free. Force the material into the threads to thouroughly fill the voids. For bigger threads and voids, adjust product amount accordingly and apply a 360° bead of product on the female threads also.
- 8. Assemble and tighten as required.

For Disassembly

- 1. Remove with standard hand tools.
- In rare instances where hand tools do not work because of excessive engagement length, apply localized heat to nut or bolt to approximately 250 °C. Disassemble while hot
- 3. Apply localized heat to the assembly to approximately 250 °C. Disassemble while hot.

For Cleanup

 Cured product can be removed with a combination of soaking in a Loctite solvent and mechanical abrasion such as a wire brush.

Loctite Material Specification^{LMS}

LMS dated September 26, 2008. Test reports for each batch are available for the indicated properties. LMS test reports include selected QC test parameters considered appropriate to specifications for customer use. Additionally, comprehensive controls are in place to assure product quality and consistency. Special customer specification requirements may be coordinated through Henkel Quality.

Storage

Store product in the unopened container in a dry location. Storage information may be indicated on the product container labeling.

Optimal Storage: 8 °C to 21 °C. Storage below 8 °C or greater than 28 °C can adversely affect product properties Material removed from containers may be contaminated during use. Do not return product to the original container. Henkel Corporation cannot assume responsibility for product which has been contaminated or stored under conditions other than those previously indicated. If additional information is required, please contact your local Technical Service Center or Customer Service Representative.

Conversions

(°C x 1.8) + 32 = °F kV/mm x 25.4 = V/mil mm / 25.4 = inches µm / 25.4 = mil N x 0.225 = lb N/mm x 5.71 = lb/in N/mm² x 145 = psi MPa x 145 = psi N·m x 8.851 = lb·in N·m x 0.738 = lb·ft N·mm x 0.142 = oz·in mPa·s = cP

Note

The data contained herein are furnished for information only and are believed to be reliable. We cannot assume responsibility for the results obtained by others over whose methods we have no control. It is the user's responsibility to determine suitability for the user's purpose of any production methods mentioned herein and to adopt such precautions as may be advisable for the protection of property and of persons against any hazards that may be involved in the handling and use thereof. In light of the foregoing, Henkel Corporation specifically disclaims all warranties expressed or implied, including warranties of merchantability or fitness for a particular purpose, arising from sale or use of Henkel Corporation's products. Henkel Corporation specifically disclaims any liability for consequential or incidental damages of any kind, including lost profits. The discussion herein of various processes or compositions is not to be interpreted as representation that they are free from domination of patents owned by others or as a license under any Henkel Corporation patents that may cover such processes or compositions. We recommend that each prospective user test his proposed application before repetitive use, using this data as a guide. This product may be covered by one or more United States or foreign patents or patent applications.

Trademark usage

Except as otherwise noted, all trademarks in this document are trademarks of Henkel Corporation in the U.S. and elsewhere. [®] denotes a trademark registered in the U.S. Patent and Trademark Office.

Reference 0.0