

Surge Protective Devices (SPDs)

Complete Surge Protection Solutions for Industrial, Commercial and Residential Applications















UL 1449 3rd Edition: Why is this so important?

UL 1449 is Underwriters Laboratories' safety and performance standard for surge protection equipment. In 2009, this Standard was revised to the 3rd Edition. In addition to some nomenclature changes, there were two very important objectives for revising the UL 1449 Standard: to harmonize with the International standards for surge protective equipment (IEC 61643-1) and to modify performance tests to better simulate real world exposure.

Changes incorporated within UL 1449 3rd Edition provide three significant enhancements for customers of surge products.

- The first enhancement to the standard is the addition of secondary surge arresters which are typically mounted outdoors and prior to service entrance equipment. The addition of surge arresters to UL 1449 ensures that line side devices (surge arresters) will be manufactured with safety related protection similar to load side devices.
- The second enhancement includes the addition of a Nominal Discharge Current Rating (I_N). The nominal discharge current test allows users to compare a surge protective device's durability (or ability to survive a lightning strike) under a UL regulated test. The UL regulated test provides for a fair and accurate competitive environment.
- The third change is related to the Voltage Protection Rating (VPR). The past test was called surge voltage rating (SVR). The requirements of the SVR test were too weak to exercise many of the surge products in a way that would show how well they are performing. The new VPR test is performed at 3000 Amps as opposed to 500 Amps and surge products must show improved performance to obtain recommended VPR levels of surge protection.

New Descriptive Terminology

Article 285 of the NEC title has been updated to be consistent with UL and IEEE. The term Transient Voltage Surge Suppressor (TVSS) is being replaced by Surge Protective Devices (SPDs). The requirements for SPDs were changed and they are now identified by Type 1, 2, 3, or 4 depending upon where the SPD will be incorporated within the power distribution system.

Type 1 SPDs: These devices are referred to as a Type 1 SPD due to their location within the power distribution system. This is typically on the supply side of the service disconnect overcurrent device (main service panel).

Type 2 SPDs: Typically service entrance SPD panels or branch circuit SPD panels that are connected on the load side of the service disconnect overcurrent device (main service panel).

Type 3 SPDs: Typically surge receptacles or cord connected point-of-use devices. They are permitted to be installed anywhere on the load side of a branch circuit up to the equipment served, provided the connection is a minimum of 10m (30ft.) from the service panel. Note: If the distance is less than 10m, a Type 2 SPD (or a Type 3 SPD tested to Type 2 requirements) must be used.

Type 4 SPDs: Component assemblies consisting of one or more Type 5 components together with a disconnect (integral or external) or a means of complying with the limited current tests in UL 1449.

Type 5 SPDs: Discrete component surge suppressors connected by its leads or provided with an enclosure with mounting means and wiring terminations.











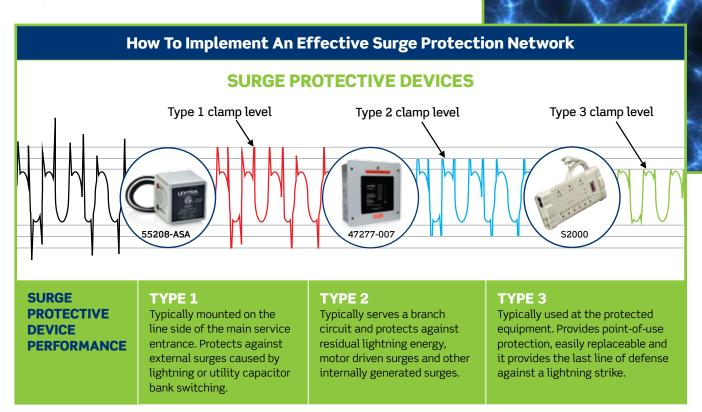
Table of Contents

UL 1449 3rd Edition: Why is this so important?	2
Surge Protection Network Implementation	4
Type 1 Surge Protective Devices	5
50240-MSA, 51120-3R and 55000 Series	6
Type 2 Surge Protective Devices	9
Product Line Overview	10
74000/75000 Series Modular Panels	11
52000/57000 Series Modular Panels	13
37000/47000 Series Non-Modular Panels	17
32000/42000 and 51120 Series Non-Modular Panels	19
51110 Series Residential Panels	23
Type 3 Surge Protective Devices	25
Surge Receptacles	26
Medical Grade Power Strips	29
5100/5300 Series Surge Strips	31
S1000/S2000 Series Surge Strips	33
3500 Series Wall-Mount Plug-In Surge Protectors	35
Type 4 Surge Protective Devices	37
51000 Series Point-of-Use Surge Modules	38
3800 Series Wired-In Surge Modules	39
DIN-Rail Mount Receptacles	42
Low Voltage Surge Protective Devices	43
3800 Series Low Voltage (DC) Power Surge Modules	44
3400/3800 Series Low Voltage (DC) Data Surge Modules	46
Technical Reference Materials	49
Applicable Codes and Standards Regarding Medical Grade Power Strips	50
Accurate Assessment of Electrical Systems	52
Glossary	53
Product Warranties	54



Surge Protection Network

In order to achieve optimum protection for your equipment, it is essential to utilize a distributed approach to surge suppression. That is, you'll need to install surge protective devices (SPDs) that knock down high-energy transients at the building entrance and/or sub-panel so that they're manageable for the smaller SPDs that protect PCs and other equipment at point-of-use. Leviton offers a comprehensive selection of devices that will allow you to implement the most effective surge protection network possible.

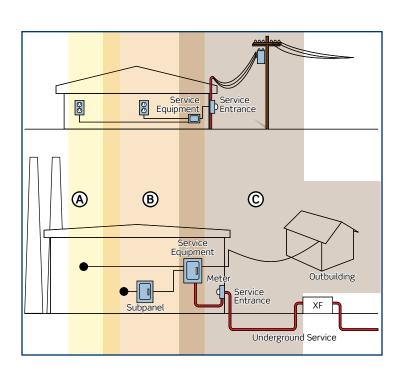


Standardization

The SPD Types (Type 1, 2, 3, 4) are the UL, NEC and IEEE attempt to harmonize with the IEC 61643-1 standard that uses Class 1, 2, 3 designators. The sole reason that UL did not use Class 1, 2 and 3 is that North, Central & South America lean towards the IEEE documents , which use an 8 x 20 μ s surge waveform instead of the 10x350 μ s surge waveform, as it more accurately reflects the conditions experienced during a lightning strike. Since the test is different, the name had to be different.

The drawing to the right identifies category A, B and C as defined in the IEEE Trilogy of Standards. Category C ranges from the transformer secondary to just inside the building entrance. Category B includes all of the branch or sub-panels and Category A includes the receptacles and point-of-use devices such as cord-connected or plug-in surge devices.

Note: There is purposeful overlap between the categories as it is not a demarcation line but a transition. The figure to the right is from IEEE C62.41.2 which is the Recommended Practice on Characterization of Surges in Low-Voltage (1000V and Less) AC Power Circuits.





Type 1 Surge Protective Devices

Leviton's Type 1 Surge Protective Devices protect against lightning strikes entering into main service panels or electrical equipment with high exposure to lightning, such as farming irrigation systems.

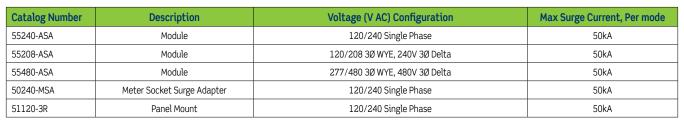




- Designed for 120/240 volt single-phase ringless or ring-type meters
- Rugged housing constructed of high-impact, non-conductive fiberglass-reinforced polycarbonate
- Featuring spring-loaded, high-pressure copper-plated contacts for maximum conductivity
- Limited Lifetime Product Warranty
- Connected equipment coverage up to \$10,000*

*Certain restrictions apply

Ordering Information





55000 Series Surge Protective Devices

- Provided with #10 AWG stranded, 18 in. long pigtail leads
- Connected equipment coverage up to \$10,000*
- May also be used in Type 2 applications
- NEMA Type 3R enclosure for indoor or outdoor use
- Limited Lifetime Product Warranty

51120-3R Series Surge Protective Devices

- Standard J-Box enclosure with pre-punched standard knock-outs can be easily surface mounted in typical frame construction
- Provided with #12 AWG stranded, 28 in. long cord
- Connected equipment coverage up to \$25,000*
- May also be used in Type 2 applications



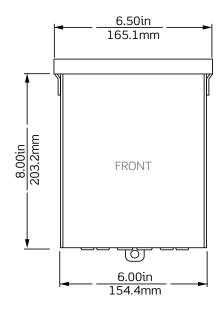
Specifications for: 55000 Series, 51120-3R and 50240-MSA Surge Protective Devices

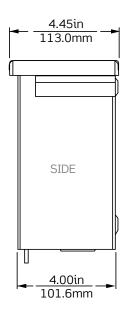
Catalog Number	55240-ASA	55208-ASA	55480-ASA	51120-3R	50240-MSA
Electrical Specifications					
Voltage	120/240V Single Phase	120/208V 3Ø WYE, 240V 3Ø Delta	277/480V 3Ø WYE, 480V 3Ø Delta	120/240V Single Phase	120/240V Single Phase
Frequency	50/60Hz	50/60Hz	50/60Hz	50/60Hz	50/60Hz
Surge Technology	TPMOV	TPMOV	TPMOV	TPMOV	TPMOV
Amperage	_	_	_	_	200A* *
Performance Data					
Nominal Discharge Rating (I_N)	20kA	20kA	20kA	20kA	20kA
Maximum Continuous Operating Voltage (MCOV)	150V	150V	320V	150V(L-N)/300V(L-L)	150V
Maximum Surge Current, Per Mode (Per Phase)	50kA (50kA)	50kA (50kA)	50kA (50kA)	50kA (50kA)	50kA (50kA)
Voltage Protection Rating (VPR) (Clamping)	600V(L-N)/800V(L-L)	600V(L-N)/800V(L-L)	800V(L-N)/700V(L-L)	500V(L-N)/800V(L-L)	600V(L1-N)/500V (L2-N)/ 400V (L1-L2)
Diagnostics	Prote	ction Status LEDs & Audible A	Alarm	Protection Status LEDs	Protection Status LEDs
Mechanical Specifications					
Connection Type		Parallel Connection: Hardwired via 10AWG wire		Parallel Connection: Hardwired via 12AWG wire	Meter Base Connection: Hardwired Neutral
Environmental Specification	ons				
Flammability		Rated V-2 per UL 94		Rated V-2 per UL 94	Rated V-2 per UL 94
Operating Temperature		-10°C to 60°C		-10°C to 60°C	-40°C to 60°C
Storage Temperature		-20°C to 85°C		-20°C to 85°C	-50°C to 85°C
Enclosure Type		NEMA 3R		NEMA 3R	NEMA 3R
Material Specifications					
Enclosure	Po	olycarbonate with UV Inhibito	rs	Powder Coated Steel Outer Enclosure; Polycarbonate Module Enclosure	Fiberglass Reinforced Polycarbonate
Contacts		_		_	Copper
Standards & Certifications					
Agency Certification		ETL Certified to be in	compliance with UL 1449 3rd	edition Type 1 Device	
National Electric Code (NEC)	285				
ANSI/IEEE Category C			C-62.11, C-62.41 & C-62.45		
Warranty					
Product Warranty	Limited Lifetime	Limited Lifetime	Limited Lifetime	Limited Lifetime	Limited Lifetime
Connected Equipment Coverage	Up to \$10,000*	Up to \$10,000*	Up to \$10,000*	Up to \$25,000*	Up to \$10,000*

^{*} As part of the True Whole House Surge Protection Warranty
** 200 Amp only when using Murray Cat. No. RH173CRF meter socket; otherwise 175 Amp

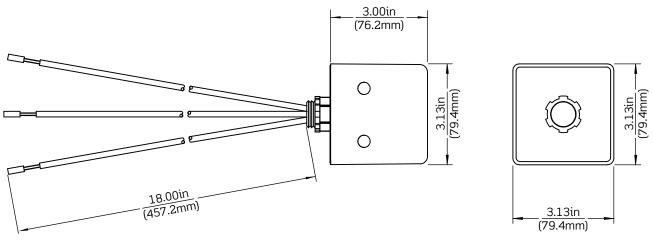
Dimensions for: 51120-3R, 55000 Series and 50240-MSA Surge Protective Devices

51120-3R

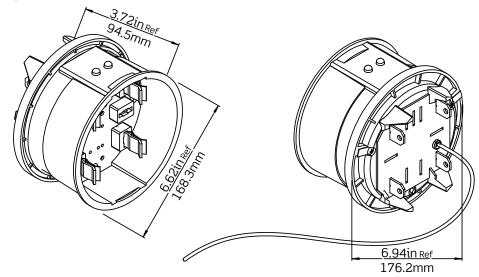




55000 Series



Typical for 50240-MSA





Quick Reference - Type 2 Surge Protective Devices

Catalog Number	Max Surge Current, Per Mode (Per Phase)	Nominal Discharge Current (In)	Replaceable Modules	NEMA Enclosure	Surge Counter	Noise Filtering
120V and 120/240V, Sin						
52120-M1	100kA (100kA)	20kA	Yes	Type 12	No	Yes
52120-M2	100kA (100kA)	20kA	Yes	Type 12	No	Yes
52120-CM2	100kA (100kA)	20kA	Yes	Type 12	Yes	Yes
52120-M2H	100kA (100kA)	20kA	Yes	Type 12	No	Yes
32120-1	80kA (80kA)	3kA	No	Type 3R	No	Yes
42120-1	80kA (80kA)	3kA	No	Type 3R	No	Yes
51120-1	50kA (50kA)	3kA	No	Type 1	No	Yes
51110-1	48kA (96kA)	3kA	No	Type 4X	No	No
51110-PTC	48kA (96kA)	3kA	No	Type 1	No	No
120/208V, Three-Phase	WYE					
75120-7M3	320kA (640kA)	10kA	Yes	Type 12	Yes	Yes
74120-7M3	200kA (400kA)	10kA	Yes	Type 12	Yes	Yes
47120-7	200kA (400kA)	10kA	No	Type 1	No	Yes
47120-4X7	200kA (400kA)	10kA	No	Type 4X	No	Yes
57120-M3	150kA (150kA)	20kA	Yes	Type 12	No	Yes
57120-CM3	150kA (150kA)	20kA	Yes	Type 12	Yes	Yes
52120-M3	100kA (100kA)	20kA	Yes	Type 12	No	Yes
52120-CM3	100kA (100kA)	20kA	Yes	Type 12	Yes	Yes
52120-7M3, 52120-7MS	100kA (200kA)	20kA	Yes	Type 12	No	Yes
52120-7C3, 52120-7CS	100kA (200kA)	20kA	Yes	Type 12	Yes	Yes
51120-3	50kA (50kA)	3kA	No	Type 1	No	Yes
37120-7	100kA (200kA)	5kA	No	Type 1	No	Yes
120/208V, Three-Phase	WYE or 208V, Three-P	hase Delta or 220V, Th	ree-Phase Delta			
32120-DY3	80kA (80kA)	3kA	No	Type 3R	No	Yes
42120-DY3	80kA (80kA)	3kA	No	Type 3R	No	Yes
120/240/120V, Three-Pl	hase Hi-leg Split Phas	e Delta				
52412-DS3	100kA (100kA)	20kA	Yes	Type 12	No	Yes
32412-DS3	80kA (80kA)	3kA	No	Type 3R	No	Yes
42412-DS3	80kA (80kA)	3kA	No	Type 3R	No	Yes
220/380V, Three-Phase		ee-Phase WYE or 240\	/, Three-Phase Delta	1	Delta	
32277-DY3	80kA (80kA)	3kA	No	Type 3R	No	Yes
42277-DY3	80kA (80kA)	3kA	No	Type 3R	No	Yes
240V, Three-Phase Delta	1					
57240-DM3	150kA (150kA)	20kA	Yes	Type 12	No	Yes
52240-DM3	100kA (100kA)	20kA	Yes	Type 12	No	Yes
277/480V, Three-Phase				1		T
75277-7M3	320kA (640kA)	10kA	Yes	Type 12	Yes	Yes
74277-7M3	200kA (400kA)	10kA	Yes	Type 12	Yes	Yes
47277-7	200kA (400kA)	10kA	No	Type 1	No	Yes
47277-4X7	200kA (400kA)	10kA	No	Type 4X	No	Yes
57277-M3	150kA (150kA)	20kA	Yes	Type 12	No	Yes
57277-CM3	150kA (150kA)	20kA	Yes	Type 12	Yes	Yes
52277-M3	100kA (100kA)	20kA	Yes	Type 12	No Voc	Yes
52277-CM3	100kA (100kA)	20kA	Yes	Type 12	Yes	Yes
52277-7M3, 52277-7MS	100kA (200kA)	20kA	Yes	Type 12	No Vos	Yes
52277-7C3, 52277-7CS 37277-7	100kA (200kA) 100kA (200kA)	20kA 5kA	Yes No	Type 12	Yes No	Yes Yes
480V, Three-Phase Delta		JNA	INU	Type 1	INU	162
		3014	Voc	Tuno 12	No	Voc
57480-DM3 52480-DM3	150kA (150kA)	20kA 20kA	Yes	Type 12	No No	Yes Yes
	100kA (100kA)		Yes	Type 12	No	162
347/600V, Three-Phase 32347-DY3			No	Type 2D	No	Voc
42347-DY3	80kA (80kA)		No No	Type 3R	No No	Yes
	80kA (80kA)		No	Type 3R	UVU	Yes
347/600V, Three-Phase			Voc	Timo 10	No	Voc
57347-M3	150kA (150kA)		Yes	Type 12	No	Yes
600V, Three-Phase Delta			V	Time 10	NI-	\/
57600-DM3	150kA (150kA)		Yes	Type 12	No	Yes

 $\ensuremath{\text{N/A:}}$ not applicable as these units do not have line-to-ground (L-G) surge protection

Type 2 Modular Surge Protective Devices

Leviton's 74000 and 75000 Series panel mounted surge protective devices provide seven-mode protection in WYE-configured, 3-phase AC systems. Designed for most industrial and commercial environments with critical operations, these panels offer complete protection at the building entrance and distribution panel.





74000 / 75000 Series for 3-Phase Applications

- Protection for up to 200,000 amps (74000 Series) or up to 320,000 amps (75000 Series) of surge current per mode
- Seven-Mode protection provides improved performance and longevity
- Real-time diagnostics monitor power and suppression status for each phase and provide both LED indicators and audible alarm
- User-replaceable plug-in modules eliminate the need to replace the entire surge panel following a damaging surge event
- Surge event history—including surge magnitude, time, and date for each surge event—can be viewed on an easy-to-read display or downloaded for storage
- Equipped with dry contacts for remote monitoring
- NEMA Type 12 enclosure resists dirt, dust and light splashing water
- Limited lifetime product warranty with free replacement modules*

Ordering Information

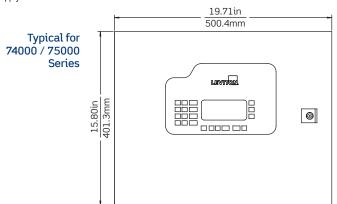
Catalog Number	Description	Voltage (V AC) Configuration	Max Surge Current, Per Mode (Per Phase)	Replacement Modules
74120-7M3	7-Mode Surge Protection Panel	120/208 3Ø WYE, 4-wire + gnd	200kA (400kA)	HC120-M40 (7)
74277-7M3	7-Mode Surge Protection Panel	277/480 3Ø WYE, 4-wire + gnd	200kA (400kA)	HC277-M40 (7)
75120-7M3	7-Mode Surge Protection Panel	120/208 3Ø WYE, 4-wire + gnd	320kA (640kA)	HC120-M53 (7)
75277-7M3	7-Mode Surge Protection Panel	277/480 3Ø WYE, 4-wire + gnd	320kA (640kA)	HC277-M53 (7)

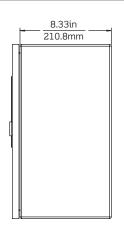
^{*}Certain restrictions apply

Specifications and Dimensions for: 74000 / 75000 Series

Catalog Number		74120-7M3	74277-7M3	75120-7M3	75277-7M3			
Electrical Specificat	ions							
Voltage		120/208 VAC 3-phase WYE	277/480 VAC 3-phase WYE	120/208 VAC 3-phase WYE	277/480 VAC 3-phase WYE			
Frequency		50/60 Hz	50/60 Hz	50/60 Hz	50/60 Hz			
Surge Technology		40mm MOV	40mm MOV	53mm MOV	53mm MOV			
Recommended Circuit Breaker Rating		30A, 120V	30A, 277V	30A, 120V	30A, 277V			
Performance Data								
Nominal Discharge Ratir	ng (I _N)		10	DkA				
L-L		300	640	300	640			
Maximum Continuous	L-N	150	320	150	320			
Operating Voltage (MCOV)	L-G	150	320	150	320			
	N-G	150	320	150	320			
	L-L	1200	2000	1500	2000			
Voltage Protection	L-N	700	1200	800	1200			
Rating (VPR)	L-G	800	1200	800	1200			
	N-G	500	1000	600	1000			
Maximum Surge Curren Per Mode (Per Phase)	t,	200kA	(400kA)	320kA	(640kA)			
Protection Mode			7 M	1ode				
Short Circuit Current Ra (SCCR)	ting		10kA					
EMI/RFI Noise Filtering			-40dB (@ 5	5K-100MHz)				
Diagnostics			Real Time Protection status LEDs & Audible Alarm, Surge Counter, Downloadable event history log; shows magnitude, duration of spike					
Remote Monitoring		Dry Contact Leads-N.O./N.C. Form C Rated at 7Amps @ 240VAC or 30VDC						
Mechanical Specifica	ations							
Connection Type			Parallel-Hardwire Using Termir	nal Block: Accepts up to #6 AWG				
Environmental Speci	ificatio	ins						
Flammability			Rated V-2	2 per UL 94				
Operating Temperature			-10°C	to 60°C				
Storage Temperature			-20°C to 85°C					
Enclosure Type			NEM	1A 12				
Relative Humidity			5% to 95% no	on-condensing				
Material Specification	ons							
Enclosure			Powder Co	oated Steel				
Standards & Certific	ations							
Agency Certification			cULus 1449 3rd Ed	dition Listed Type 2				
ANSI/IEEE Category A, E	3 & C		C-62.41	& C-62.45				
Warranty								
Product Warranty			Limited	Lifetime				
Replacement Module Warranty				Lifetime*				

^{*}Certain Restrictions Apply





Type 2 Modular Surge Protective Devices

Leviton's 52000 and 57000 Series panel mounted surge protective devices provide a good mix of value, performance, and features for main service or branch panel applications in industrial, commercial and residential environments. The parallel-operated design ensures continuous power even if surge protection is disabled. They feature indicator lights, a status relay and audible alarm for monitoring power and surge suppression, and replaceable surge modules for simplified maintenance after a destructive surge event.



52120-M2





57277-CM3

52000 and 57000 Series Service/Branch Panel Protection

- Protection for up to 100,000 amps (52000 Series) or 150,000 amps (570000 Series) of surge current per mode
- Redundant surge modules for mission critical applications
- Easily replaceable surge modules
- AC Sine Wave tracking provides enhanced EMI/RFI filtering
- NEMA Type 12 enclosure resists dirt, dust and light splashing water
- Models available with Surge Counter
- Limited lifetime product warranty with free replacement modules*

^{*}Certain restrictions apply

Ordering Information

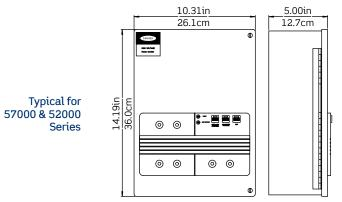
Catalog Number	Description	Voltage (V AC) Configuration	Max Surge Current, Per Mode (Per Phase)	Replacement Modules
52120-M1	2-Mode Surge Protection Panel	120 Single-phase, 2-wire + gnd	100kA (100kA)	(1) 2120, (1) 8120-GN
52120-M2	3-Mode Surge Protection Panel	120/240 Single-phase, 3-wire + gnd	100kA (100kA)	(2) 2120, (1) 8120-GN
52120-CM2	3-Mode Surge Protection Panel, with Surge Event Counter	120/240 Single-phase, 3-wire + gnd	100kA (100kA)	(2) 2120, (1) 8120-GN
52120-M2H	3-Mode Surge Protection Panel, DHC & X10 compatible	120/240 Single-phase, 3-wire + gnd	100kA (100kA)	(2) 2120-M2H, (1) 8120-GN
52120-M3	4-Mode Surge Protection Panel	120/208 3Ø WYE, 4-wire + gnd	100kA (100kA)	(3) 2120, (1) 8120-GN
52120-CM3	4-Mode Surge Protection Panel, with Surge Event Counter	120/208 3Ø WYE, 4-wire + gnd	100kA (200kA)	(3) 2120, (1) 8120-GN
52120-7M3	7-Mode Surge Protection Panel	120/208 3Ø WYE, 4-wire + gnd	100kA (200kA)	(3) 120-7M3, (1) 8120-GN
52120-7MS	7-Mode Surge Protection Panel with Integral Disconnect Switch	120/208 3Ø WYE, 4-wire + gnd	100kA (200kA)	(3) 120-7M3, (1) 8120-GN
52120-7C3	7-Mode Surge Protection Panel, with Surge Event Counter	120/208 3Ø WYE, 4-wire + gnd	100kA (100kA)	(3) 120-7M3, (1) 8120-GN
52120-7CS	7-Mode Surge Protection Panel, with Surge Event Counter and Integral Disconnect Switch	120/208 3Ø WYE, 4-wire + gnd	100kA (100kA)	(3) 120-7M3, (1) 8120-GN
52240-DM3	3-Mode Surge Protection Panel	240 3Ø Delta, 3-wire + gnd	100kA (100kA)	(3) 2240
52277-M3	4-Mode Surge Protection Panel	277/480 3Ø WYE, 4-wire + gnd	100kA (100kA)	(3) 2277, (1) 8320-GN
52277-CM3	4-Mode Surge Protection Panel, with Surge Event Counter	277/480 3Ø WYE, 4-wire + gnd	100kA (100kA)	(3) 2277, (1) 8320-GN
52277-7M3	7-Mode Surge Protection Panel	277/480 3Ø WYE, 4-wire + gnd	100kA (200kA)	(3) 277-7M3, (1) 8320-GN
52277-7MS	7-Mode Surge Protection Panel with Integral Disconnect Switch	277/480 3Ø WYE, 4-wire + gnd	100kA (200kA)	(3) 277-7M3, (1) 8320-GN
52277-7C3	7-Mode Surge Protection Panel, with Surge Event Counter	277/480 3Ø WYE, 4-wire + gnd	100kA (200kA)	(3) 277-7M3, (1) 8320-GN
52277-7CS	7-Mode Surge Protection Panel, with Surge Event Counter and Integral Disconnect Switch	277/480 3Ø WYE, 4-wire + gnd	100kA (200kA)	(3) 277-7M3, (1) 8320-GN
52480-DM3	3-Mode Surge Protection Panel	480 3Ø Delta, 3-wire + gnd	100kA (100kA)	(3) 2480
52412-DS3	4-Mode Surge Protection Panel	120/240/120 Split Phase Delta, 4-wire + gnd	100kA (100kA)	(2) 2120, (1) 2412, (1) 8120-GN
57120-M3	4-Mode Surge Protection Panel	120/208 3Ø WYE, 4-wire + gnd	150kA (150kA)	(3) 7120, (1) 8120-GN
57120-CM3	4-Mode Surge Protection Panel, with Surge Event Counter	120/208 3Ø WYE, 4-wire + gnd	150kA (150kA)	(3) 7120, (1) 8120-GN
57240-DM3	3-Mode Surge Protection Panel	240 3Ø Delta, 3-wire + gnd	150kA (150kA)	(3) 7240
57277-M3	4-Mode Surge Protection Panel	277/480 3Ø WYE, 4-wire + gnd	150kA (150kA)	(3) 7277, (1) 8320-GN
57277-CM3	4-Mode Surge Protection Panel, with Surge Event Counter	277/480 3Ø WYE, 4-wire + gnd	150kA (150kA)	(3) 7277, (1) 8320-GN
57480-DM3	3-Mode Surge Protection Panel	480 3Ø Delta, 3-wire + gnd	150kA (150kA)	(3) 7480
57347-M3	4-Mode Surge Protection Panel	347/600 3Ø WYE, 4-wire + gnd	150kA (150kA)	(3) 7347, (1) 8385-GN
57600-DM3	4-Mode Surge Protection Panel	600 3Ø Delta, 3-wire + gnd	150kA (150kA)	(3) 7600



Specifications for: 57000 Series

Catalog Number		57120-M3 57120-CM3	57240-DM3	57277-M3 57277-CM3	57480-DM3	57347-M3	57600-DM3		
Electrical Specificat	ions								
Voltage		120/208VAC 3-phase WYE	240VAC 3-phase Delta	277/480VAC 3-phase WYE	480VAC 3-phase Delta	347/600VAC 3-phase WYE	600VAC 3-phase Delta		
Frequency		50/60 Hz	50/60 Hz	50/60 Hz	50/60 Hz	50/60 Hz	50/60 Hz		
Surge Technology		40mm MOV Design	40mm MOV Design	40mm MOV Design	40mm MOV Design	40mm MOV Design	40mm MOV Design		
Recommended Circuit Breaker Rating		30A, 120V	30A, 240V	30A, 277V	30A, 480V	30A, 600V	30A, 600V		
Performance Data									
Nominal Discharge Rati	ng (I _N)	20 kA	20 kA	20 kA	20 kA	N/A	N/A		
	L-N	150V	_	320V	_	390V	385V		
Maximum Continuous	L-G	300V	_	640V	_	_	_		
Operating Voltage (MCOV)	N-G	150V	_	320V	_	_	_		
	L-L	300V	320V	640V	640V	680V	680V		
Maximum Surge Current Per Mode (Per Phase)	-,	150kA (150kA)	150kA (150kA)	150kA (150kA)	150kA (150kA)	150kA (150kA)	150kA (150kA)		
	L-N	1000V	_	1500V	_	1500V ¹	1000V ¹		
Voltage Protection	L-G	1500V	_	2500V	_	_	_		
Rating (VPR)	N-G	800V	_	1200V	_	1000V1	1000V1		
	L-L	1500V	1500V	2500V	2000V	2000V1	2000V1		
Protection Mode		4 Mode	3 Mode	4 Mode	3 Mode	4 Mode	4 Mode		
Short Circuit Current Ra (SCCR)	ting	100kA	100kA	100kA	100kA	100kA	100kA		
EMI/RFI Noise Rejection	1	-20 to -40dB (@ 1.5K-1.2MHz)							
Diagnostics		Real Time Protection Status LEDs & Audible Alarm							
Mechanical Specific	ations								
Connection Type		Parallel-hardwired, feed-through dual wire terminal block: Accepts up to #3 AWG wire							
Remote Monitoring		Dry Contacts-N.O./N.C. Form C Rated at 7Amps @ 240VAC or 30VDC							
Environmental Spec	ificatio	ns							
Enclosure Type				NEM	A 12				
Operating Temperature				-20°C t	o 40°C				
Storage Temperature				-20℃ t	o 85°C				
Flammability				Rated V-2	per UL 94				
Relative Humidity				5% to 95% no	n-condensing				
Material Specificati	ons								
Enclosure				Powder Co	ated Steel				
Standards & Certific	ations								
Agency Certification			cULus List	ced Type 2		CSA C22.2	Certified		
ANSI/IEEE Category A, E	3 & C		C-62.41 8	& C-62.45		C-62.41 8	C-62.45		
Warranty									
Product Warranty				Limited	Lifetime				
Replacement Module				Limited I	ifetime*				

¹Surge Voltage Rating (SVR)
*Certain restrictions apply



Specifications for: 52000 Series

Catalog Num	nber	52120-M1	52120-M2 52120-CM2	52120-M2H	52120-M3 52120-CM3	52120-7M3 52120-7C3 52120-7MS 52120-7CS	52240-DM3	52277-M3 52277-CM3	52277-7M3 52277-7C3 52277-7MS 52277-7CS	52480-DM3	52412-DS3
Electrical Sp	ecifica	tions									
Voltage		120VAC	120/ 240VAC	120/ 240VAC	120/ 208VAC 3-phase WYE	120/ 208VAC 3-phase WYE	240VAC 3-phase Delta	277/ 480VAC 3-phase WYE	277/ 480VAC 3-phase WYE	480VAC 3-phase Delta	120/240/ 120VAC 3-phase Hi-Leg Delta
Frequency		50/60Hz	50/60Hz	50/60Hz	50/60Hz	50/60Hz	50/60Hz	50/60Hz	50/60Hz	50/60Hz	50/60Hz
Surge Technolo	ogy	40mm MOV	40mm MOV	40mm MOV	40mm MOV	40mm MOV	40mm MOV	40mm MOV	40mm MOV	40mm MOV	40mm MOV
Recommended Breaker Rating	Circuit	30A, 120V	30A, 120/240V	30A, 120/240V	30A, 120/208V	30A, 120/208V	30A, 240V	30A, 277/480V	30A, 277/480V	30A, 480V	30A, 120/240V
Performance	Data										
Nominal Disch Rating (I _N)	arge	20kA	20kA	20kA	20kA	20kA	20kA	20kA	20kA	20kA	20kA
Maximum	L-N	150V	150V	150V	150V	150V	_	320V	320V	_	L-N:150V H-N:320V
Continuous Operating Voltage	L-G	300V	300V	300V	300V	150V	_	640V	320V	_	L-G:300V H-G:470V
(MCOV)	N-G	150V	150V	150V	150V	150V	_	320V	320V	-	150V
	L-L	_	300V	300V	300V	300V	320V	640V	640V	550V	L-L:300V H-L:470V
Maximum Surg Current, Per Mo (Per Phase)		100kA (100kA)	100kA (100kA)	100kA (100kA)	100kA (100kA)	100kA (200kA)	100kA (100kA)	100kA (100kA)	100kA (200kA)	100kA (100kA)	100kA (100kA)
	L-N	1000V	1000V	1000V	1000V	1000V	_	1500V	1500V	_	L-N:1000V H-N:1500V
Voltage Protection	L-G	1500V	1500V	900V	1500V	1200V	-	2500V	1500V	_	L-G:1500V H-G:2000V
Rating (VPR)	N-G	700V	700V	700V	700V	700V	_	1200V	1200V	_	700V
	L-L	-	1500V	1500V	1500V	1500V	1500V	2500V	2500V	2000V	L-L:1500V H-L:2500V
Protection Mod	de	2 Mode	3 Mode	3 Mode	4 Mode	7 Mode	3 Mode	4 Mode	7 Mode	3 Mode	4 Mode
Short Circuit C Rating (SCCR)	urrent	100kA	100kA	100kA	100kA	100kA	100kA	100kA	100kA	100kA	100kA
EMI/RFI Noise Filtering						-20dB to -40dB	(50KHz-10MHz)				
Diagnostics					Real Time	Protection sta	tus LEDs & Audi	ble Alarm			
Remote Monito	oring			Dr	y Contacts-N.O.	/N.C. Form C Rat	ed at 7Amps @	240VAC or 30V	DC		
Mechanical S	Specific	cations									
Connection Typ				Parallel-hai	dwired, feed-th	rough dual wire	terminal block:	Accepts up to #	3 AWG wire		
Environment		cifications									
Enclosure Type	9					NEM	A 12				
Operating Temperature						-20°C t	to 40°C				
Storage Tempe	erature					-20°C t					
Flammability						Rated V-2					
Relative Humio	_					5% to 95% no	n-condensing				
Material Spe	cincat	ions				D. J. S.	atad Ct - 1				
Enclosure Chandarda 8	Cont.C	notions				Powder Co	ateu Steel				
Standards &		cations				ALI II	ad Tura O				
Agency Rating ANSI/IEEE						cULus List C-62.41 8					
Category A, B &	хL										
Warranty Product Warran	nty					Limited	Lifetime				
Replacement Module Warran	nty					Limited I	_ifetime*				

^{*}Certain restrictions apply

Type 2 Non-Modular Surge Protective Devices

Leviton's 37000 and 47000 Series panel mounted surge protective devices provide seven-mode protection in WYE-configured, 3-phase AC systems. These devices are designed for installation at the service entrance, at branch panels, or as dedicated transient surge protection for critical equipment.





37000 and 47000 Series for Commercial and Industrial Applications

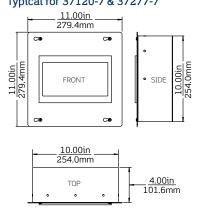
- Protection for up to 100,000 amps (37000 Series) or 200,000 amps (470000 Series) of surge current per mode
- Models available in NEMA Type 1 enclosures for indoor applications and Type 4X enclosures (47000 series only) for outdoor applications
- Seven-Mode Protection (each phase to neutral, each phase to ground and neutral to ground)
- Real-time diagnostics monitor power and suppression status for each phase and provide both LED indicators and audible alarm
- Equipped with dry contacts for remote monitoring
- Limited lifetime product warranty

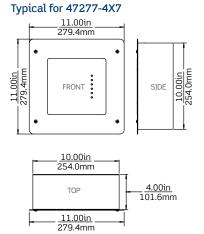
Ordering Information

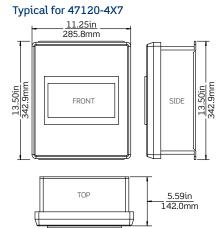
Catalog Number	Description	Voltage (V AC) Configuration	Max Surge Current, Per Mode (Per Phase)
37120-7	7-Mode Surge Protection Panel	120/208 3Ø WYE, 4-wire + gnd	100kA (200kA)
37277-7	7-Mode Surge Protection Panel	277/480 3Ø WYE, 4-wire + gnd	100kA (200kA)
47120-7	7-Mode Surge Protection Panel	120/208 3Ø WYE, 4-wire + gnd	200kA (400kA)
47120-4X7	7-Mode Surge Protection Panel in Type 4X enclosure	120/208 3Ø WYE, 4-wire + gnd	200kA (400kA)
47277-7	7-Mode Surge Protection Panel	277/480 3Ø WYE, 4-wire + gnd	200kA (400kA)
47277-4X7	7-Mode Surge Protection Panel in Type 4X enclosure	277/480 3Ø WYE, 4-wire + gnd	200kA (400kA)

Specifications and Dimensions for: 37000 and 47000 Series

Catalog Number		37120-7	37277-7	47120-7	47120-4X7	47277-7	47277-4X7	
Electrical Specificati	ons							
Voltage		120/208 VAC 3-phase WYE	277/480 VAC 3-phase WYE	120/208 VAC 3-phase WYE	120/208 VAC 3-phase WYE	277/480 VAC 3-phase WYE	277/480 VAC 3-phase WYE	
Frequency		50/60Hz	50/60Hz	50/60Hz	50/60Hz	50/60Hz	50/60Hz	
Surge Technology		40mm MOV						
Recommended Circuit Breaker Rating		30A, 120/208V	30A, 277/480V	30A, 120/208V	30A, 120/208V	30A, 277/480V	30A, 277/480\	
Performance Data								
Nominal Discharge Ratin	g (I _N)	5kA	5kA	10kA	10kA	10kA	10kA	
	L-L	280	640	280	280	640	640	
Maximum Continuous	L-N	140	320	140	140	320	320	
Operating Voltage (MCOV)	L-G	140	320	140	140	320	320	
	N-G	130	300	130	130	300	300	
Maximum Surge Current, Per Mode (Per Phase)		100kA (200kA)	100kA (200kA)	200kA (400kA)	200kA (400kA)	200kA (400kA)	200kA (400kA	
	L-L	1200	2000	1000	1000	1800	1800	
Voltage Protection	L-N	800	1200	700	700	1200	1200	
Rating (VPR)	L-G	900	1500	900	900	1500	1500	
	N-G	700	1200	700	700	1200	1200	
Short Circuit Current Rating (SCCR)Protection Modes		10kA	10kA	10kA	10kA	10kA	10kA	
Protection Mode				7 M	ode			
Noise Filtering			-40dB @ 10K - 10MHz					
Diagnostics				Real Time Protection sta	atus LEDs & Audible Alar	m		
Mechanical Specifica	tions							
Connection Type			Hard	lwire Using Terminal Bloc	k: Accepts up to #6 AW(G wire		
Environmental Speci	ficatio	ns						
Enclosure Rating		NEMA Type 1	NEMA Type 1	NEMA Type 1	NEMA Type 4x	NEMA Type 1	NEMA Type 4x	
Operating Temperature		-10°C to 60°C						
Storage Temperature		-20°C to 85°C						
Flammability				Rated V-2	per UL 94			
Relative Humidity				5% to 95% no	n-condensing			
Material Specificatio	ns							
Enclosure		Powder Coated Steel	Powder Coated Steel	Powder Coated Steel	Fiberglass	Powder Coated Steel	Fiberglass	
Standards & Certifica	ations							
Agency Certification				cULus 1449 3rd Ed	ition Listed Type 2			
ANSI/IEEE Category A, B	& C			C-62.41 8	≩ C-62.45			
Warranty	<u>'</u>							
Product Warranty				Limited	Lifetime			
Typical for 37120-7 & 37277-7			Typical for 47	277-4X7	l Tvi	pical for 47120-4X7		







Type 2 Non-Modular Surge Protective Devices

One of our most popular series, Leviton's 32000 and 42000 surge protection panels provide protection for up to 80kA of surge current per mode. They feature noise filtering, visual and audible indication of surge protection status and dry contacts for remote monitoring, all in a compact enclosure.





32000 and 42000 Series Panel Mount Surge Protective Device

- 32000 Series features reduced noise filtering for optimum compatibility with Leviton's Decora Home Control and X10 communication network devices
- 42000 Series incorporates enhanced noise filtering and sine wave tracking for superior protection
- Three-phase models can be wired for either WYE or Delta AC systems
- Equipped with indicator lights and audible alarm for monitoring power and surge suppression status
- NEMA Type 3R enclosure for indoor/outdoor applications
- Optional flush mount collar available (42001-FMC)
- Limited lifetime product warranty

Ordering Information

Catalog Number	Description	Voltage (V AC) Configuration	Max Surge Current, Per Mode (Per Phase)
32120-1	4-Mode Surge Protection Panel	120/240 Single-phase, 2-wire + gnd	80kA (80kA)
32120-DY3	7-Mode Surge Protection Panel	120/208 3Ø WYE, 4-wire + gnd; 208 3Ø Delta, 3-wire + gnd; 220 3Ø Delta, 3-wire + gnd	80kA (80kA)
32277-DY3	7-Mode Surge Protection Panel	220/380 3Ø WYE, 4-wire + gnd; 277/480 3Ø WYE, 4-wire + gnd; 240 3Ø Delta, 3-wire + gnd; 480 3Ø Delta, 3-wire + gnd	80kA (80kA)
32412-DS3	7-Mode Surge Protection Panel	120/240/120 3Ø Hi-leg Split Phase Delta, 4-wire + gnd	80kA (80kA)
42120-1	4-Mode Surge Protection Panel	120/240 Single-phase, 2-wire + gnd	80kA (80kA)
42120-DY3	7-Mode Surge Protection Panel	120/208 3Ø WYE, 4-wire + gnd; 208 3Ø Delta, 3-wire + gnd; 220 3Ø Delta, 3-wire + gnd	80kA (80kA)
42277-DY3	7-Mode Surge Protection Panel	220/380 3Ø WYE, 4-wire + gnd; 277/480 3Ø WYE, 4-wire + gnd; 240 3Ø Delta, 3-wire + gnd; 480 3Ø Delta, 3-wire + gnd	80kA (80kA)
42412-DS3	7-Mode Surge Protection Panel	120/240/120 3Ø Hi-leg Split Phase Delta, 4-wire + gnd	80kA (80kA)
32347-DY3	4-mode Surge Protection Panel	347/600 3Ø WYE, 4-wire + gnd or 3Ø Delta, 3-wire + gnd	80kA (80kA)
42347-DY3	4-mode Surge Protection Panel	347/600 3Ø WYE, 4-wire + gnd or 3Ø Delta, 3-wire + gnd	80kA (80kA)
42001-FMC	Flush Mount Collar for all 32000 and 42000 Series Panels	-	-

Type 2 Surge Protective Devices

Leviton's 51120 Series panel mount surge protective devices are designed for use in homes and apartment buildings at the service entrance, electrical utility meter, or other branch panel locations. They are also ideal for use in pumping stations, radio towers and light commercial buildings where protection from high-energy, high-voltage transients is desired.



51120-1



51120 Series Panel Mount Surge Protective Devices

- Single high-energy solid-state semiconductor surge suppression circuitry per phase
- Real-time diagnostic visual indicator shows power and suppression status for each protected phase
- Standard J-Box enclosure with pre-punched standard knock-outs can be easily surface mounted in typical frame construction
- Feature a low VPR to ensure protection of sensitive electronic devices including LCD TVs, PDAs and computers
- Compatible with Leviton Decora Home Controls
- Limited Lifetime Product Warranty
- Connected equipment coverage up to \$25,000 for the 51120-1

Ordering Information

Catalog Number	Description	Voltage (V AC) Configuration	Max Surge Current, Per Mode (Per Phase)
51120-1	2-Mode Surge Protection Panel	120/240 Single-phase, 2-wire + gnd	50kA (50kA)
51120-3	3-Mode Surge Protection Panel	120/208 3Ø WYE, 4-wire + gnd	50kA (50kA)

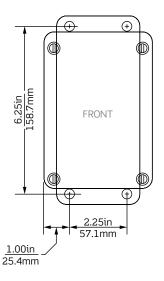
Specifications for: 32000/42000, 51120-1 and 51120-3

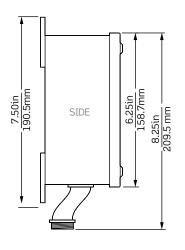
Catalog Number		51120-1	51120-3	32120-1 42120-1	32120-DY3 42120-DY3	32277-DY3 42277-DY3	32412-DS3 42412-DS3	32347-DY3 42347-DY3		
Electrical Specifi	cation	S								
Voltage		120/240V AC, Single-Phase	120/208V AC, 3-Phase WYE	120V/240V Single Phase	120V/208V 3Ø WYE, 208V 3Ø Delta, 220V 3Ø Delta	277V/480V 3Ø WYE, 220V/380V 3Ø WYE, 240V 3Ø Delta, 480V 3Ø Delta	120V/240V/120V 3Ø Hi-leg Delta	347V/600V 3Ø WYE, 600V 3Ø Delta		
Frequency		50/60Hz	50/60Hz	50/60Hz	50/60Hz	50/60Hz	50/60Hz	50/60Hz		
Surge Technology		40mm MOV design	40mm MOV design	40mm MOV design	40mm MOV design	40mm MOV design	40mm MOV design	40mm MOV design		
Recommended Circu Breaker Rating	it	20A, 120/24V	20A, 120/208V	20A, 120/240V	30A, 120/208V	30A, 277/480V	30A, 120/240V	30A, 347/600V		
Performance Data	a									
Nominal Discharge Rating (I_N)		3kA	3kA	3kA	3kA	3kA	3kA	N/A		
	L-N	150V	150V	150V	150V	320V	150V	385V		
Maximum Continuous	L-G	_	_	300V	300V	640V	300V	_		
Operating Voltage (MCOV)	N-G	_	_	150V	150V	320V	150V	_		
voitage (MCOV)	L-L	300V	300V	254V	254V	552V	254V	770V		
Maximum Surge Cur Per Mode (Per Phase		50kA (50kA)	50kA (50kA)	80kA (80kA)	80kA (80kA)	80kA (80kA)	80kA (80kA)	80kA (80kA)		
	L-N	800V	800V	800V	700V	1200V	800V	1200V²		
Voltage	L-G	_	_	1200V	1200V	2000V	1200V	_		
Protection Rating (VPR)	N-G	_	_	700V	700V	1200V	700V	1000V ²		
	L-L	1200V	1200V	1000V	1000V	1800V	1000V	2000V ²		
Short Circuit Current Rating		10kA	10kA	100kA	100kA	100kA	100kA	100kA		
		-6dB to -28dB	-6dB to -28dB	32000 Series: -20 to -40dB (@ 1.5K-1.2MHz)						
EMI/RFI Noise Filteri	ing	(@100KHz to 100MHz)	(@100KHz to 100MHz)	42000 Series: -30 to -40dB (@ 10K-10MHz)						
Diagnostics			Protection status LEDs Real Time Protection Status LEDs & Audible Alarm							
Mechanical Speci	ificatio	ons								
Connection Type				Parallel - Hardwired via 12AWG wire						
Remote Monitoring		_	_	Dry Contact Leads -N.O./N.C. Form C Rated at 7Amps @ 240VAC or 30VDC						
Environmental Sp	ecifica			l						
Enclosure type		NEM	1A 1		5 1 1/4 0 1 11	NEMA 3R				
Flammability Operating Tomporet					Rated V-2 per UL					
Operating Temperature Storage Temperature				-10°C to 60°C -20°C to 85°C						
Relative Humidity					5% to 95% non-con					
Material Specifications			070 to 3070 Horr corr	densing						
Enclosure										
Standards & Cert	ificatio	ons								
Agency Certification				cULus 1449	3rd Edition Listed Type	2		CSA C22.2 Certified		
ANSI/IEEE Category A, B & C		C-62.41 & C-62.45								
Warranty										
Product Warranty					Limited Lifetir	me				
Product Warranty Connected Equipment Coverage		Limited Lifetime Up to \$25,000*								

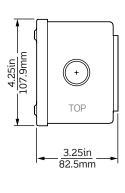
^{*} As part of the True Whole House Surge Protection Warranty
* * Flammability rating applies to module only
2Surge Voltage Rating (SVR)

Dimensions for: 32000/42000 Series, 51120-1 and 51120-3

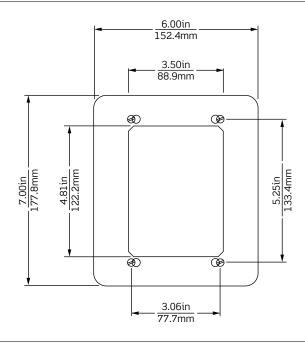
Typical for 32000 / 42000 Series



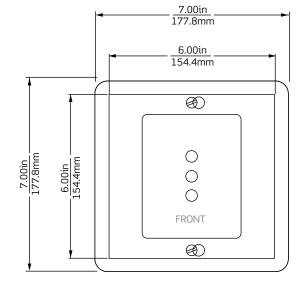


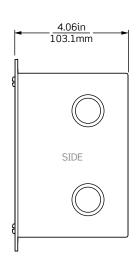


42001-FMC



51120-1 & 51120-3





Type 2 Surge Protective Devices

Leviton's 51110 Series Residential Surge Protection Panels are designed for mounting at the service entrance in homes, apartments and condominiums. They offer advanced surge protection for modern electronics and appliances, reducing the risk of damage from spikes and surges entering the property through AC power lines. The 51110-PTC also offers protection from surges coming through telephone and cable TV/satellite feeds.



51110-PTC



51110 Series Panel Mount Surge Protective Devices

- Real-time diagnostic visual indicator shows power and suppression status for each protected phase
- UL1449 3rd Edition rated
- DHC Power Line Carrier compatible
- 150 maximum continuous operating voltage (MOV) rating allows for tolerance to line voltage swells
- 51110-PTC model provides 4-wire telephone/fax/modem protection using hardwired screw terminations and dual CATV/satellite feed surge protection using Type "F" Connectors
- 10-year limited warranty

51110-1

Ordering Information

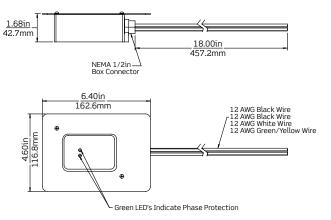
Catalog Number	Description	Voltage (V AC) Configuration	Max Surge Current, Per Mode (Per Phase)
51110-1	4-Mode Surge Protection Panel	120/240 Single-phase, 2-wire + gnd	48kA (96kA)
51110-PTC	4-Mode Surge Protection Panel	120/240 Single-phase, 2-wire + gnd with 4-wire telephone and dual CATV/satellite coax,	48kA (96kA)

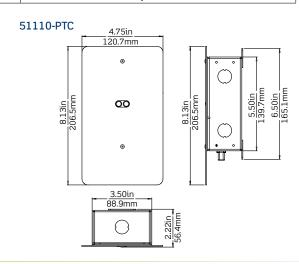
Specifications for: 51110 Series

Catalog Number		51110-1	51110-PTC		
Electrical Specificat	ions				
Voltage		120/240V AC, Single-Phase	120/240V AC, Single-Phase		
Frequency		50/60Hz	50/60Hz		
Surge Technology		MOV	MOV		
Recommended Circuit Breaker Rating		30A, 120/240V	30A, 120/240V		
Performance Data					
Nominal Discharge Ratir	ng (I _N)	3kA	3kA		
	L-N	150V	150V		
Maximum Continuous	L-G	150V	150V		
Operating Voltage (MCOV)	N-G	150V	150V		
	L-L	300V	300V		
Maximum Surge Current Per Mode (Per Phase)	,	48kA (96kA)	48kA (96kA)		
Short Circuit Current Ra	ting	10kA	10kA		
Diagnostics		Protection status LEDs	Protection status LEDs		
	L-N	600V	600V		
Voltage Protection	L-G	600V	600V		
Rating (VPR)	N-G	600V	600V		
	L-L	1000V	1000V		
EMI/RFI Noise Filtering		-6dB to -28dB (@100KHz to 100MHz)	-6dB to -28dB (@100KHz to 100MHz)		
Mechanical Specifica	ations				
Connection Type		Hardwired Parallel Connection	Hardwired Parallel Connection		
Environmental Speci	ficatio	ons			
Flammability		Rated V-2 per UL 94**	Rated V-2 per UL 94* *		
Operating Temperature		-10°C to 60°C	-10°C to 60°C		
Storage Temperature		-20°C to 85°C	-20°C to 85°C		
Enclosure Type		NEMA 4X	NEMA 1		
Relative Humidity		5% to 95% non-condensing	5% to 95% non-condensing		
Material Specification	ons				
Outer Enclosure		Vinyl	Powder Coated Steel		
Standards & Certific	ations				
Agency Certification		cULus 1449 3rd Edition Listed Type 2	cULus 1449 3rd Edition Listed Type 2		
ANSI/IEEE Category A, I	B & C	C-62.41 & C-62.45	C-62.41 & C-62.45		
Warranty					
Product Warranty		10-year Limited	10-year Limited		

^{**}Flammability rating applies to module only

51110-1








Type 3 Surge Protective Devices

Leviton offers the broadest selection of surge protective receptacles in the industry. The low cost of these receptacles, combined with their ease of installation, means they can be placed anywhere you have a standard electrical outlet. So with a small investment, you have the assurance that your equipment is well protected, whether it's a heart monitor in the emergency room, a computer in your office, or the big screen TV in your living room.







Tamper-Resistant Surge Protective Receptacles

- Available in 15A, 125V and 20A, 125V ratings
- Tamper-Resistant versions have a shutter mechanism that prevents incidental contact with energized contacts
- Indicator light provides visual indication that equipment is being protected
- Single, Duplex and 4-in-1 versions
- EMI/RFI Noise Filtering
- Available audible alarm for hidden locations (can be silenced)
- Wide variety of color options aid in identifying different types of equipment or applications
- Back and side-wired design with durable metal mounting strap
- Point-of-use protection for up to 18,000 amps of surge current total

Ordering Information

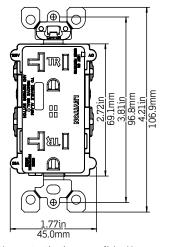
					Commercial	/ Industrial	Grade				
				Dec	ora® TR Surge	Protective R	eceptacles				
	Outlet					Color					
Amp.	Configuration	Brown	Ivory	White	Gray	Red	Blue	Black	Orange	Lt. Almond	Features
15A	Duplex	T5280	T5280-I	T5280-W	T5280-GY	_	T5280-B	T5280-E	_	T5280-T	
15A	Duplex	_	T7280-I	T7280-W	_	_	T7280-B	T7280-E	_	T7280-T	
15A	Duplex	_	T8280-I	T8280-W	_	T8280-R	T8280-B	_	_	T8280-T	
20A	Duplex	T5380	T5380-I	T5380-W	T5380-GY	_	T5380-B	T5380-E	_	_	
20A	Duplex	_	T7380-I	T7380-W	_	_	T7380-B	T7380-E	_	_	IIIII
20A	Duplex	_	T8380-I	T8380-W	T8380-GY	T8380-R	T8380-B	_	_	_	
			<u> </u>	De	cora® Surge F	Protective Re	ceptacles				
15A	Duplex	5280	5280-I	5280-W	5280-GY	_	5280-B	_	_	5280-T	
20A	Duplex	5380	5380-I	5380-W	5380-GY	_	5380-B	_	_	_	
15A	Duplex	5280-IG	5280-IGI	5280-IGW	_	_	5280-IGB	_	5280-IGO	_	▼ ■
20A	Duplex	5380-IG	5380-IGI	5380-IGW	5380-IGG	_	5380-IGB	_	5380-IGO	_	▼ ■
15A	Duplex	_	7280-I	7280-W	_	_	7280-B	_	_	7280-T	
20A	Duplex	_	7380-I	7380-W	_	_	7380-B	_	_	_	
				4	-IN-1 Surge P	rotective Rec	eptacles				
15A	Four-In-One	_	5480-I	5480-W	5480-GY	5480-R	5480-BU	-	_	_	
20A	Four-In-One	_	5490-I	5490-W	5490-GY	_	5490-BU	-	_	_	
15A	Four-In-One	_	_	_	_	_	_	_	5480-IG	_	▼ ■
20A	Four-In-One	_	5490-IGI	_	_	_	5490-IGB	_	5490-IG	_	▼ ■
					Hos	pital Grade					
				De	cora® Surge F	Protective Re	ceptacles				,
Amp.	Outlet					Color					Features
runp.	Configuration	Brown	Ivory	White	Gray	Red	Blue	Black	Orange	Lt. Almond	reactives
15A	Duplex	8280	8280-I	8280-W	_	8280-R	8280-B	_	_	8280-T	
20A	Duplex	8380	8380-I	8380-W	8380-GY	8380-R	8380-B	_	_	_	
20A	Single	_	8381-I	_	_	_	_	_	_	_	
15A	Duplex	_	8280-IGI	8280-IGW	_	_	8280-IGB	_	8280-IGO	_	V
20A	Duplex	_	8380-IGI	8380-IGW	8380-IGG	_	8380-IGB	_	8380-IGO	_	V
20A	Single	_	8381-IGI	_	_	_	_	_	_	_	V I IIII (
					-IN-1 Surge Pi		•				
15A	Four-In-One	_	8480-I	8480-W	_	8480-R	_	_	_	_	
20A	Four-In-One	_	8490-I	8490-W	_	8490-R	_	_	_	_	
15A	Four-In-One	_	8480-IGI	8480-IGW	_	_	8480-IGB	_	_	_	V
20A	Four-In-One	_	8490-IGI	_	_	_	8490-IGB	_	8490-IG	_	V

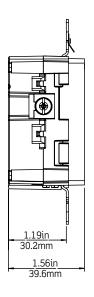
 Key:
 ▼ Isolated Ground (IG)
 ■ Indicator Light

 IIIII
 Audible Alarm
 ● Hospital Grade

Specifications and Dimensions for: Surge Protective Receptacles

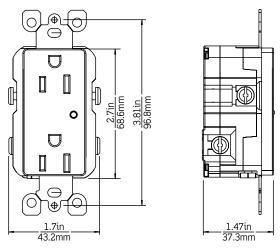
Common to Tamper-Resistant Receptacles



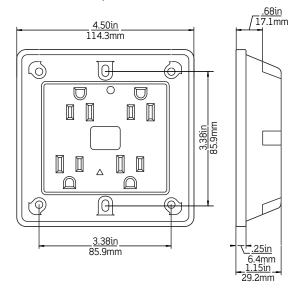


Feed-thru protection is accomplished by affixing wire to common terminal screws.

Common to Non-Tamper-Resistant Receptacles



Common to All 4-in-1 Receptacles



'	
Electrical Specifications	
Dielectric Voltage	Withstands 2000V per UL498
Current Limiting	Full Rated Current
Temperature Rise	Max 30C after 250 cycles OL at 200% rated current
Performance Data	
Nominal Discharge Current (I_N)	3kA (Meets Type 2 & Type 3 Requirements)
Maximum Continuous Operating Voltage (MCOV)	150V rms
Maximum Surge Current, Per Mode	L-N: 18kA, L-G: 9kA, N-G: 9kA
Short Circuit Current Rating (SCCR)	5kA
Noise Filtering	-30dB at 500kHz-30MHz
Voltage Protection Rating (VPR)	L-N: 600V, L-G: 700V, N-G: 600V
Diagnostics	Indicator Light, Audible Alarm (on select versions)
Joules Rating	720
Mechanical Specifications	
Terminal ID	Brass-Hot, Green-Ground, Silver-Neutral
Terminal Accom.	#14-#10 AWG
Product ID	Ratings are permanently marked on device
Terminal Screw Torque Rating	14-16 in lbs.
Environmental Specifications	
Flammability	Rated V-2 per UL 94
Operating Temperature	-40C to 60C
Material Specifications	
Face Material	Nylon
Body Material	Polycarbonate
Line Contacts	Brass Triple-Wipe
Terminal Screws	Brass-Plated Steel
Grounding Screw	Brass-Plated Steel
Yoke	Zinc-Plated Steel
Clamp Nuts	Zinc-Plated Steel
Ground Clips	Brass-Plated Steel
Shutter Mechanism (Tamper Resistant Versions)	Delrin® Acetal
Standards & Certifications	
NEMA	WD-6
ANSI	C-73
Agency Certifications	UL 498, UL 1449 3rd Edition Listed and CSA C22.2 Certified Type 3
NOM	057
Warranty	
Product Warranty	10 Year Limited

Type 3 Surge Protective Devices

Leviton's family of medical grade power strips are designed explicitly for use in health care facilities, including patient care areas as defined by NEC (2011) Article 517. These devices also satisfy electrical safety requirements specified in NFPA 99 (2012): Health Care Facilities Code, allowing facility managers to ensure that their facilities are compliant with this safety regulation.



Medical Grade Power Strips

- UL 60601-1, UL 1363A, and UL 60950-1 compliant to meet all major safety regulations required for health care facilities
- All outlets are hospital grade, ensuring dependable performance
- Surge-protective models are UL 1449 3rd edition compliant, providing the ultimate protection against voltage surges that can damage or diminish the performance of sensitive electronic equipment
- Heavy duty steel construction withstands the rigors of demanding environments
- Built-in overload protection shuts off the strip in case of excess power draw, and can be returned to service with the simple push of a button
- NAFTA Compliant
- Locking safety covers are splash-resistant and protect from incidental contact with unused outlets
- Indicator lights provide visual confirmation of power and surge protection (where applicable)
- LIMITED LIFETIME WARRANTY

Ordering Information

Stock Configurations	Current Rating	AC Power Cord Length	Number of Outlets	Catalog Number
		7 ft.	6	5306M-1S7
Surge Protective	15A (12A max continuous load)	15 ft.	4	5304M-1S5
Medical Grade Power Strips		1311.	6	5306M-1S5
	20A (16A max continuous load)	7 ft.	6	5306M-2S7
		7 ft.	4	5304M-1N7
Medical Grade Power Strips	15A (12A max continuous load)	/ IL.	6	5306M-1N7
		15 ft.	4	5304M-1N5
Special Order Configurations*	Current Rating	AC Power Cord Length	Number of Outlets	Catalog Number
		7 ft.	2	5302M-1S7
	15A (12A max continuous load)	/ IL.	4	5304M-1S7
		15 ft.	2	5302M-1S5
Surge Protective		7 ft.	2	5302M-2S7
Medical Grade Power Strips		/ Tt.	4	5304M-2S7
	20A (16A max continuous load)		2	5302M-2S5
		15 ft.	4	5304M-2S5
			6	5306M-2S5
		7 ft.	2	5302M-1N7
	15A (12A max continuous load)	15 ft.	2	5302M-1N5
		1311.	6	5306M-1N5
			2	5302M-2N7
Medical Grade Power Strips		7 ft.	4	5304M-2N7
	20A (16A max continuous load)		6	5306M-2N7
	ZUA (TUA IIIAX CUITUITUUUS (Udu)		2	5302M-2N5
		15 ft.	4	5304M-2N5
			6	5306M-2N5

 ${\rm *Minimum\ quantities\ apply.}$

All items available with flying leads; surge-protective strips available with audible alarm as a special order - contact your Leviton sales representative for details.

Specifications and Dimensions for: Medical Grade Power Strips

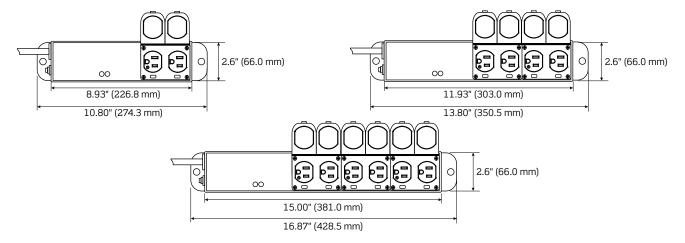
Medical Grade Power Strips				
Catalog Number	5302M-1N7 5304M-1N7 5306M-1N7 5302M-1N5 5304M-1N5 5306M-1N5	5302M-2N7 5304M-2N7 5306M-2N7 5302M-2N5 5304M-2N5 5306M-2N5		
Electrical Specifications				
Current	15A (12A max continuous load)	20A (16A max continuous load)		
Voltage	125V	125V		
Frequency	60Hz	60Hz		
Performance Data				
Maximum Leakage Current	<10	0μΑ		
Material Specifications				
Line Cord	#14/3 SJT	#12/3 SJT		
Enclosure	Powder Coate	d Steel (18ga)*		
Outlet Covers	Polypropylene			
Mechanical Specifications				
HG Plug Configuration	NEMA 5-15P	NEMA 5-20P		
HG Outlet Configuration	NEMA 5-15R	NEMA 5-20R		
Environmental Specifications				
Operating Temperature	0°C to	+40°C		
Storage Temperature	-10°C to	o +50°C		
Standards and Certifications				
UL/ CSA/ NOM	ETL listed to: UL 60601-1/ C22.2 No. 60601-1 UL 60950-1/ C22.2 No. 60950-1 UL 1363A/ C22.2 No. 21			
NFPA NFPA 99 2012 ed				
Warranty				
Product Warranty	Limited Lifetime			

 $[\]ensuremath{^*}$ Chromium-free paint - is also RoHS compliant

Surge Protective	Medical Grade I	Power Strips				
Catalog Number		5302M-1S7 5304M-1S7 5306M-1S7 5302M-1S5 5304M-1S5 5306M-1S5	5302M-2S7 5304M-2S7 5306M-2S7 5302M-2S5 5304M-2S5 5306M-2S5			
Electrical Specif	ications					
Current		15A (12A max continuous load)	20A (16A max continuous load)			
Voltage		125V	125V			
Frequency		60Hz	60Hz			
Surge Technology		MOV	MOV			
Performance Dat	ta					
Maximum Continuo Operating Voltage		15	0V			
Voltage	L-N	600V	600V			
Protection	L-G	600V	600V			
Rating (VPR)	N-G	500V	500V			
Maximum Surge Cu Per Mode (L-N)	rrent,	27kA				
Noise Filtering		-6dB to -29dB (100kHz to 100MHz)				
Maximum Leakage	Current	<100μA				
Total Joules		644J				
Material Specific	cations					
Line Cord		#14/3 SJT	#12/3 SJT			
Enclosure		Powder Coated Steel (18ga)*				
Outlet Covers		Polypropylene				
Mechanical Spec	cifications					
HG Plug Configurat		NEMA 5-15P	NEMA 5-20P			
HG Outlet Configur		NEMA 5-15R	NEMA 5-20R			
Environmental S	pecifications					
Operating Tempera		0°C to				
Storage Temperatu		-10°C to) +50°C			
Standards and C	ertifications	·				
UL/ CSA/ NOM		ETL listed to: UL 60601-1/ C22.2 No. 60601-1 UL 60950-1/ C22.2 No. 60950-1 UL 1363A/ C22.2 No. 21 UL 1449 3rd Ed/ C22.2 No.8				
NFPA		NFPA 99 2012 ed				
ANSI/IEEE		Categ	gory A			
Warranty						
Product Warranty		Limited	Lifetime			

 $[\]ensuremath{^*}$ Chromium-free paint - is also RoHS compliant

Typical for 2, 4 and 6 Outlet Configurations Respectively



Type 3 Surge Protective Devices

Leviton's 5100 and 5300 Series surge protected power strips offer superior protection for any Commercial, Industrial, or Hospital application. Our Industrial strips feature robust construction, including durable metal housings while our Commercial Grade strips feature a durable thermoplastic housing. They are available in two performance levels to address surge protection needs in a variety of commercial and industrial environments. Our Hospital version strips feature, tamper-resistant hospital grade receptacles.





5100 and 5300 Series, 6-Outlet Surge Protective Strips

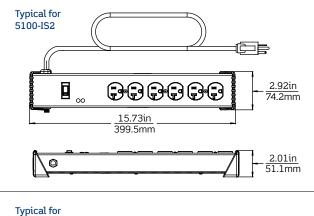
- Multi-Line protection (L-N, L-G, N-G)
- 6 surge protected outlets
- LEDs indicate power and protection status
- Onboard resettable circuit breaker
- Limited Lifetime Product Warranty
- Limited Lifetime Connected Equipment Protection Policy

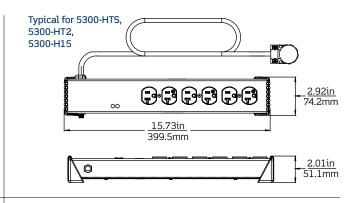
Ordering Information

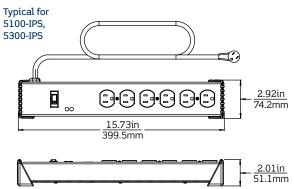
Catalog Number	Application	Maximum Input Current	Joules	Alarm	Enclosure	On/Off Switch	Cord Length
5100-PS	Commercial	15 Amp	720	_	ABS Plastic	Yes	6 Feet
5100-S15	Commercial	15 Amp	720	_	ABS Plastic	Yes	15 Feet
5300-PS	Commercial	15 Amp	1520	_	ABS Plastic	Yes	6 Feet
5300-S15	Commercial	15 Amp	1520	_	ABS Plastic	Yes	15 Feet
5100-IPS	Industrial	15 Amp	1330	Audible at Protection Loss	Steel	Yes	6 Feet
5100-IS2	Industrial	20 Amp	900	Audible at Protection Loss	Steel	Yes	6 Feet
5300-IPS	Industrial	15 Amp	1330	Audible at Protection Loss	Steel	Yes	6 Feet
5300-H15	Hospital	15 Amp	952	_	Steel	No	15 Feet
5300-HTS	Hospital	15 Amp	952	_	Steel	No	6 Feet
5300-HT2	Hospital	20 Amp	952	_	Steel	No	6 Feet

Specifications and Dimensions for: 5100 & 5300 Series Surge Strips

Catalog Number	er	5100-IPS	5100-IS2	5300-IPS	5300-H15	5300-HTS	5300-HT2	5100-PS 5100-S15	5300-PS 5300-S15	
Series	Series Industrial/Hospital							Commercial		
Electrical Spec	Electrical Specifications									
Voltage		125VAC	125VAC	125VAC	125VAC	125VAC	125VAC	125VAC	125VAC	
Frequency		50/60Hz	50/60Hz	50/60Hz	50/60Hz	50/60Hz	50/60Hz	50/60Hz	50/60Hz	
Surge Technology	•	MOV	MOV	MOV	MOV	MOV	MOV	MOV	MOV	
Current		15A	20A	15A	15A	15A	20A	15A	15A	
Performance D	ata									
Maximum Continuous Operating Voltage (MCOV)		150V	150V	130V	150V	150V	150V	150V	130V	
Maximum Surge Current, Per Mode (L-N)		84kA	45kA	84kA	51kA	51kA	51kA	36kA	96kA	
Noise Filtering		-5 to -25dB (@500K-100MHz)	-6 to -40dB (@50K-100MHz)	-5 to -25dB (@500K-100MHz)	-6 to -40dB (@50K-100MHz)					
Voltage	L-N	600V	600V	500V	500V	500V	500V	500V	500V	
Protection	L-G	600V	700V	600V	700V	700V	600V	600V	600V	
Rating (VPR)	N-G	600V	700V	600V	700V	700V	600V	700V	500V	
Joules		1330J	9003	1330J	952J	952J	952J	720J	1520J	
Material Speci	ficatio	ons								
Enclosure				Powder Coa	ited Steel			AB	S	
Standards & Ce	ertifica	ations								
Agency Certificat	ion	cULus 1449 3rd Edition Listed Type 3								
ANSI/IEEE Category A,B & C		C62.41.1, C62.41.2 & C62.45								
Warranty	Warranty									
Product Warranty			Lifetime Limited							







5100-S15, 5300-PS, 5300-PS, 5300-S15

0.84in 21.3mm

15.06in 382.5mm

1.25in 31.8mm

2.42in 61.5mm

32 www.leviton.com/industrial

Typical for 5100-PS,

Type 3 Surge Protective Devices

Leviton's S1000 and S2000 Series Surge Protected Strips provide superior protection for everyday use in professional work areas and home offices, protecting computers, peripherals and other electronic devices from damaging surges, voltage transients and noise spikes.





S1000 and S2000 Series Surge Protective Strips

- Diagnostic LEDs for Surge Protection, Polarity, and Ground
- Resettable circuit breaker and internal fusing circuit protection
- Audible alarm indicates loss of surge protection
- Multi-line protection (L-N, L-G, N-G)
- Velcro straps provided for cord management
- Mounting template provided for easy installation
- Optional Coax and Telco surge protection
- All units feature right angle NEMA 5-15P Plug
- Limited Lifetime Product Warranty and Connected Equipment Protection Policy



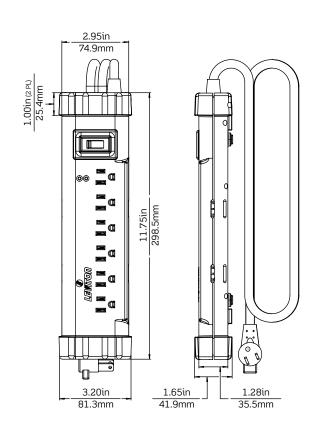
Ordering Information

Catalog Number	Maximum Input Current	Joules	Data Protection	Enclosure	Number of Outlets	Cord Length
S1000-PS	15 Amp	1010J	_	ABS Plastic	6	6 Feet
S1000-S15	15 Amp	10103	_	ABS Plastic	6	15 Feet
S1000-PTC	15 Amp	10103	RJ-11, Coax	ABS Plastic	6	6 Feet
S2000-PS	15 Amp	2020J	_	ABS Plastic	9	6 Feet
S2000-S15	15 Amp	2020]	_	ABS Plastic	9	15 Feet
S2000-PTC	15 Amp	2020J	RJ-45, Coax	ABS Plastic	9	6 Feet

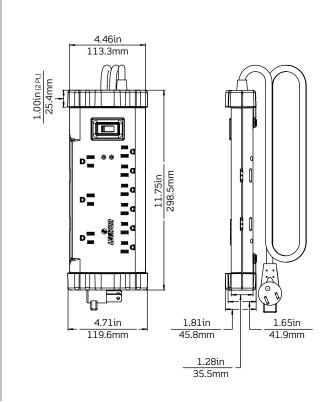
Specifications and Dimensions for: S1000 & S2000 Series Surge Strips

Catalog Number		S1000-PS, S1000-S15, S1000-PTC	S2000-PS, S2000-S15, S2000-PTC			
Electrical Specification						
Voltage		120V	120V			
Frequency		50/60 Hz	50/60 Hz			
Surge Technology		MOV	MOV			
Amperage		15A	15A			
Performance Data						
Maximum Continuous Operating Voltage (MCOV)	1	150V	150V			
Maximum Surge Current, Per Mode (L-N)		25kA	62.5kA			
Voltage	L-N	600V	500V			
Protection	L-G	700V	700V			
Rating (VPR)	N-G	700V	700V			
Noise Filtering		-8dB to -25dB (@100K-100MHz)	-10dB to -20dB (@5M-100MHz)			
Joules		10103	20203			
Material Specification	ns					
Enclosure		ABST	Plastic			
Standards & Certification	tions					
Agency Certifications		cULus 1449 3rd Edition	Listed Type 3, NOM 057			
ANSI/IEEE Category A, B &C		C-62.41	& C-62.45			
Warranty						
Product Warranty		Limited Lifetime				
Connected Equipment Wa	rranty	Limited Lifetime				

Common to S1000 Series



Common to S2000 Series



Type 3 Surge Protective Devices

Leviton's Plug-In Surge units plug directly into a standard wall outlet to provide surge protection for up to six devices. They are ideal for immediate surge protection in tight spaces such as behind desks, book cases, sofas, and media equipment.



3500 Series Wall-Mount Surge Protectors

- 6 surge protected outlets
- Noise filtering for reduced EMI
- Multi-line protection (L-N, LG, and N-G)
- Illuminated LED confirms surge protection; audible alarm at protection loss
- Available in standard, telecommunications and CATV versions
- 10-Year Limited Product Warranty / Lifetime Limited Connected Equipment Warranty







3500-PT

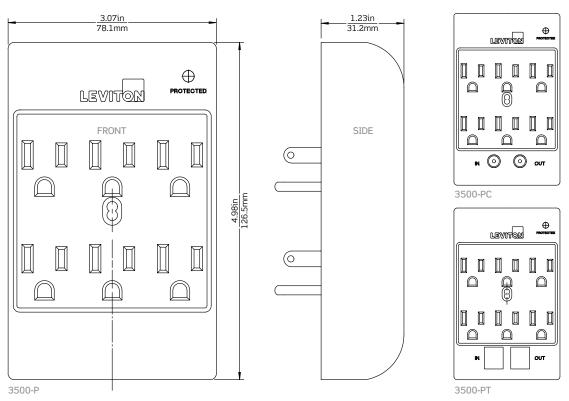
Ordering Information

Catalog Number	Data Line Protection		
3500-P	None		
3500-PC	Coax		
3500-PT	Telco		

Specifications and Dimensions for: 3500 Series Wall-Mount Surge Protectors

Catalog Number		3500-P	3500-PC	3500-PT	
Electrical Specificat	tions				
Voltage		120V	120V	120V	
Frequency		50/60Hz	50/60Hz	50/60Hz	
Surge Technology		MOV	MOV	MOV	
Current		15A	15A	15A	
Performance Data					
Maximum Continuous Operating Voltage (MCOV)		130	130	130	
Maximum Surge Current, Per Mode		36kA	36kA	36kA	
Noise Filtering		-10 to -45dB (@50KHz to 100MHz)	-10 to -45dB (@50KHz to 100MHz)	-10 to -45dB (@50KHz to 100MHz)	
Voltage Protection Rating (VPR)	L-N	600V	600V	600V	
	L-G	700V	700V	700V	
	N-G	700V	700V	700V	
Joules		570	570	570	
Material Specifications					
Enclosure		ABS Plastic	ABS Plastic	ABS Plastic	
Standards and Certi	fication	ns			
Agency Certification		cULus 1449 3rd Edition Listed Type 3			
ANSI/IEEE Category A,B & C		C-62.41 & C-62.45			
Warranty					
Product Warranty		10 Year Limited			
Connected Equipment Limited Lifet Warranty		Limited Lifetime			

Common to 3500 Series





Type 4 Surge Protective Devices

Leviton's 51000 Series Surge Protective Devices provide point-of-use surge protection for industrial applications such as factory automation servo motors, drives and PLCs. Available in models with maximum load currents of 5 to 16 amps and in both wall-mounted and DIN rail mounted configurations.





51000 Series UL Recognized Components

- Protection for up to 52,000 amps of surge current per mode
- Tested to ANSI/IEEE C62.41 and C62.45 standards for category A & B applications
- Type 4 Surge Protected Devices (SPD) evaluated for use in Type 3 SPD applications
- C Sinewave Tracking provides enhanced EMI/RFI filtering
- Visual and Audible Alarms if surge protection is lost
- Dry contacts for remote monitoring
- Manufactured to ISO 9001 standards
- 10-year Limited Product Warranty

Ordering Information

Catalog Number	Description	Amperage	Voltage Rating	Joules	MCOV	Enclosure
51005-DIN	Single-phase, 2-Wire + Ground, DIN-rail mounted	5 Amp	120VAC	672J	150V	Polycarbonate
51005-WM	Single-phase, 2-Wire + Ground	5 Amp	120VAC	672J	150V	Polycarbonate
51010-DIN	Single-phase, 2-Wire + Ground, DIN-rail mounted	10 Amp	120VAC	672J	150V	Polycarbonate
51010-WM	Single-phase, 2-Wire + Ground	10 Amp	120VAC	672J	150V	Polycarbonate
51015-WM	Single-phase, 2-Wire + Ground	15 Amp	120VAC	1360J	150V	Extruded Aluminum
51020-DIN	Single-phase, 2-Wire + Ground, DIN-rail mounted	16 Amp	120VAC	1360J	150V	Extruded Aluminum
51020-WM	Single-phase, 2-Wire + Ground	16 Amp	120VAC	1360J	150V	Extruded Aluminum
51240-DIN	Single-phase, 2-Wire + Ground, DIN-rail mounted	16 Amp	240VAC	2600]	270V	Extruded Aluminum
51240-WM	Single-phase, 2-Wire + Ground	16 Amp	240VAC	2600J	270V	Extruded Aluminum

Type 4 Surge Protective Devices

Leviton's 3800 Series surge protective devices are designed to provide wired-in surge protection for devices in industrial and commercial equipment cabinets. These devices are suitable for 125V AC applications. Available in standard equipment or DIN rail mount with terminal block for connections, or standard equipment mount with 6" long wire leads for termination and remote LED.







3800 Series UL Recognized Components

- MOV-based suppression circuitry provides optimum clamping
- Type 4 Surge Protected Devices (SPD) evaluated for use in Type 2 SPD applications
- Tested to ANSI/IEEE C62.41 and C62.45 standards for category A & B applications
- Terminal-Block accepts 14 AWG or 12 AWG conductors
- Manufactured to ISO 9001 standards
- 10-year Limited Product Warranty

Ordering Information

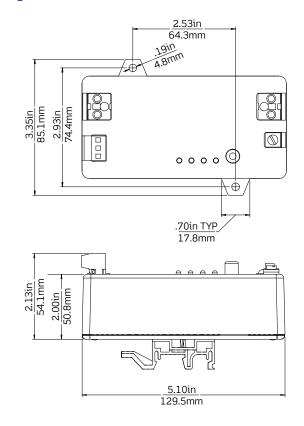
Catalog Number	Description
3800-DIN	Terminal Block Connection, DIN rail mounted
3800-WM	Terminal Block Connection
3800-OEM	Pigtail Connection w/ 6" leads

Specifications for: 3800 & 51000 Series

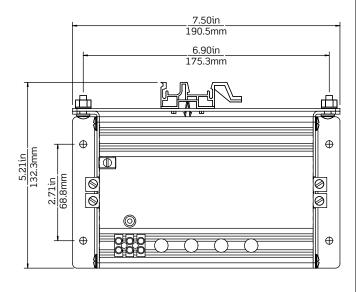
Catalog Number		51005-DIN 51005-WM	51010-DIN 51010-WM	51015-WM	51020-DIN 51020-WM	51240-DIN 51240-WM	3800-DIN 3800-WM 3800-OEM	
Electrical Specifica	ations							
Voltage		120VAC	120VAC	120VAC	120VAC	240VAC	125V AC	
Frequency		50/60 Hz	50/60 Hz	50/60 Hz	50/60 Hz	50/60 Hz	50/60 Hz	
Surge Technology		MOV	MOV	MOV	MOV	MOV	MOV	
Amperage		5 Amp	10 Amp	15 Amp	16 Amp	16 Amp	N/A	
Performance Data								
Nominal Discharge Current (I _N)		N/A	N/A	N/A	N/A	N/A	3kA	
Maximum Continuous Operating Voltage (MC		150V	150V	150V	150V	270V	130V	
Maximum Surge Currel Per Phase	nt,	L-N: 26kA, L-G: 13kA (39kA)	L-N: 26kA, L-G: 13kA (39kA)	L-N: 48kA, L-G: 24kA (72kA)	L-N: 48kA, L-G: 24kA (72kA)	L-N: 40kA, L-G: 20kA (60kA)	L-N: 24kA, L-G: 12kA (36kA)	
Protection Mode		3 Mode	3 Mode	3 Mode	3 Mode	3 Mode	3 Mode	
Noise Filtering		-20dB to -40dB (@50K-100MHz)	-20dB to -40dB (@50K-100MHz)	-20dB to -40dB (@50K-100MHz)	-20dB to -40dB (@50K-100MHz)	-20dB to -40dB (@50K-100MHz)	-10dB to -15dB (@100K-100MHz)	
	L-L	_	_	_	_	700V	_	
Voltage	L-N	500V	500V	400V	400V	_	700V	
Protection Rating (VPR)	L-G	600V	600V	500V	500V	800V	700V	
	N-G	500V	500V	500V	500V	_	600V	
Joules		6723	672J	1360J	1360J	2600J	6003	
Diagnostics			Indicator lights and sound alarm for loss of protection					
Material Specificat	tions							
Enclosure		Polycarbonate housing	Polycarbonate housing	Extruded Aluminum	Extruded Aluminum	Extruded Aluminum	Polycarbonate	
Connection Type		Hard wired; Accommodate 12 to 20 AWG wire	Hard wired; Accommodate 12 to 20 AWG wire	Hard wired; Accommodate 8 to 12 AWG wire	Hard wired; Accommodate 8 to 12 AWG wire	Hard wired; Accommodate 8 to 12 AWG wire	-DIN and -WM models: terminal block - accommodates 12 or 14 awg wire -OEM model: 6" pigtails	
Remote Monitoring			_					
Environmental Spe	cificatio	ons						
Flammability			Polycarbonate enclosures (51005 and 51010) - V-2 rated					
Operating Temperature			-10°C to 60°C					
Storage Temperature			-4°F to 185°F/ -20°C to 85°C					
Relative Humidity		5% to 95% (non-condensing)					Condensing: 5% to 95%	
Standards & Certifi	ications							
Agency Certification			UL & CSA Recognized Components					
ANSI/IEEE Category A & B			C-62.41 & C-62.45					
NOM				N/A			ETL Certified to NOM-001	
Warranty								
Product Warranty			10-Year Limited					

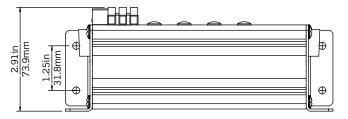
Dimensions for: 3800 & 51000 Series

Catalog Number 51010-DIN

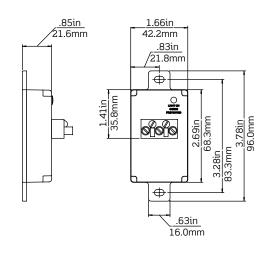


Catalog Number 51020-WM

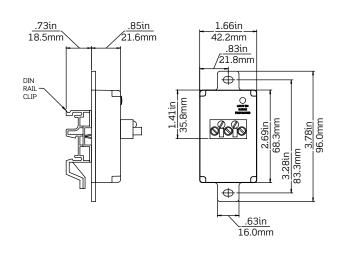




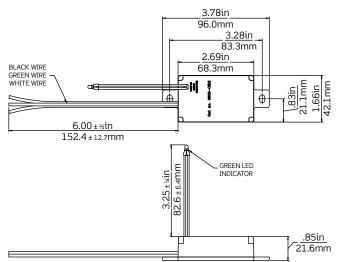
Catalog Number 3800-WM



Catalog Number 3800-DIN



Catalog Number 3800-OEM



DIN Rail Mount Receptacles

The DIN Rail Series provide mounting in equipment cabinets where convenient plug-in surge protection is needed. Available in 120V single and duplex outlet configurations.



Single or Duplex Receptacles

- Provide MOV-based normal mode and common mode L-N, L-G, N-G surge protection
- Hospital Grade Receptacle ensures a secure plug-toreceptacle connection (3880-DIN only)
- LED indicator light goes off when surge protection is lost
- Audible alarm with disable/quiet switch also indicates loss of surge protection (3880-DIN only)
- Outlet continues to provide power to connected load in the event of a loss of protection

	Catalog Number	3880-DIN	3801-DIN			
Dielectric Voltage Withstands 2000V per UL498 Withstands 2000V per UL498 Amps 15A 10A Current Limiting Full Rated Current Full Rated Current Temperature Rise Max 30C after 250 cycles OL at 200% rated current Max 30C after 250 cycles OL at 200% rated current Performance Data Nominal Discharge Current (I _x) 3kA NA Maximum Continuous Operating Voltage (MCOV) 150V 150V Maximum Surge Current, Per Mode (Per Phase) 9kA (18kA) 9kA (18kA) Short Circuit Current Rating (SCCR) NA NA Noise Filtering -20db to -40dB -20db to -40dB Voltage Protection Rating (VPR) N-S. 500V, L-G. 600V, N-G. 600V, N-G. 600V, N-G. 600V, N-G. 600V N-S. 600V Protection Modes 3 3 3 Diagnostics Indicator Light, Audible Alarm Indicator Light Joules Rating 560 560 Mechanical Specifications Terminal Accom. #12-#18 AWG #20-#16 AWG Environmental Specifications Flammability 94V-2 <td< td=""><td>Electrical Specifications</td><td></td><td></td></td<>	Electrical Specifications					
Delectric Voltage per UL498 per UL498 Amps 15A 10A Current Limiting Full Rated Current Full Rated Current Temperature Rise Max 30C after 250 cycles OL at 200% rated current Performance Data Nominal Discharge Current (I,) Maximum Continuous Operating Voltage (MCOV) Maximum Surge Current, Per Mode (Per Phase) Short Circuit Current Rating (SCCR) Noise Filtering -20db to -40dB -20db to -40dB Voltage Protection Rating (VPR) Protection Modes 3 3 Diagnostics Indicator Light, Audible Alarm Joules Rating Specifications Terminal Accom. #12-#18 AWG #20-#16 AWG Environmental Specifications Flammability 94V-2 94V-2 Operating Temperature -20C to 85C Material Specifications Face Material Polycarbonate Polycarbonate Body Material Polycarbonate Polycarbonate Polycarb	Volts	120V AC	120V AC			
Current Limiting Full Rated Current Temperature Rise Du at 200% rated current Out at 200% rated	Dielectric Voltage					
Temperature Rise Max 30C after 250 cycles OL at 200% rated current Performance Data Nominal Discharge Current (I _N) Maximum Continuous Operating Voltage (MCOV) Maximum Surge Current, Per Mode (Per Phase) Short Circuit Current Rating (SCCR) Noise Filtering Voltage Protection Rating (VPR) Protection Modes Jindicator Light, Audible Alarm Joules Rating Seo Mechanical Specifications Terminal Accom. #12-#18 AWG #20-#16 AWG Environmental Specifications Flammability 94V-2 Operating Temperature -20C to 85C Material Specifications Face Material Polycarbonate Body Material Polycarbonate Polycarbonate Body Material Polycarbonate Dolycarbonate Body Material Polycarbonate Dolycarbonate Polycarbonate Dolycarbonate Dolycarbonate Dolycarbonate Dolycarbonate Dolycarbonate Dolycarbonate Polycarbonate Polycarbonate Dolycarbonate Dolycarbonate Dolycarbonate Dolycarbonate Dolycarbonate Polycarbonate Polycarbonate Dolycarbonate Dolycarbonate Dolycarbonate Dolycarbonate Polycarbonate Polycarbonate Dolycarbonate Polycarbonate Polycarbon	Amps	15A	10A			
Performance Data Nominal Discharge Current (I,) Maximum Continuous Operating Voltage (MCOV) Maximum Surge Current, Per Mode (Per Phase) Short Circuit Current Rating (SCCR) Noise Filtering Voltage Protection Rating (VPR) Protection Modes Jindicator Light, Audible Alarm Joules Rating Seouth Audible Alarm Joules Rating Flammability Pervironmental Specifications Flammability Poperating Temperature Polycarbonate Body Material Polycarbonate Body Material Polycarbonate Body Material Polycarbonate Body Material Polycarbonate NEMA ANSI Louise Aska Pola 2008 to -4008 Pola 2008 to	Current Limiting	Full Rated Current	Full Rated Current			
Nominal Discharge Current (I,) Maximum Continuous Operating Voltage (MCOV) Maximum Surge Current, Per Mode (Per Phase) Short Circuit Current Rating (SCCR) NA NA NA NA NA NA Noise Filtering -20db to -40dB -20db to -40dB Voltage Protection Rating (VPR) Protection Modes 3 Diagnostics Indicator Light, Audible Alarm Joules Rating 560 Mechanical Specifications Terminal Accom. #12-#18 AWG Environmental Specifications Flammability 94V-2 Operating Temperature -10C to 60C Storage Temperature -20C to 85C Material Specifications Face Material Polycarbonate Body Material Polycarbonate Polycarbonate Body Material Polycarbonate Diul. 498, UL 1449 3rd Edition Recognized Component NEMA NA NA NA 150V 150V 150V 150V 150V 150V 10A NA NA NA NA NA NA NA NA NA	Temperature Rise		Max 30C after 250 cycles OL at 200% rated current			
Current (I _N) Maximum Continuous Operating Voltage (MCOV) Maximum Surge Current, Per Mode (Per Phase) Short Circuit Current Rating (SCCR) Noise Filtering -20db to -40dB Voltage Protection Rating (VPR) Protection Modes 3 3 3 Diagnostics Indicator Light, Audible Alarm Joules Rating 560 560 Mechanical Specifications Terminal Accom. #12-#18 AWG #20-#16 AWG Environmental Specifications Flammability 94V-2 94V-2 Operating Temperature -10C to 60C Storage Temperature -20C to 85C Material Specifications Face Material Polycarbonate Body Material Polycarbonate Polycarbonate Polycarbonate Body Material Polycarbonate Polycarbonate Polycarbonate Polycarbonate Polycarbonate Polycarbonate Polycarbonate Polycarbonate Polycarbonate Standards & Certifications Recognized Component NEMA ND-6 ANSI C-73 C-73 NOM 57 57	Performance Data					
Operating Voltage (MCOV) Maximum Surge Current, Per Mode (Per Phase) Short Circuit Current Rating (SCCR) Noise Filtering -20db to -40dB -20db to -40dB -20db to -40dB Voltage Protection Rating (VPR) Protection Modes Jindicator Light, Audible Alarm Joules Rating 560 Mechanical Specifications Flammability 94V-2 Operating Temperature -10C to 60C Storage Temperature Polycarbonate Body Material Polycarbonate Body Material Polycarbonate Body Material Polycarbonate Nickel-plated brasss Brass Standards & Certifications Recognized Component NEMA WD-6 ANSI NA 9kA (18kA) NA NA NA NA NA NA NA NA NA		3kA	NA			
Per Mode (Per Phase) Short Circuit Current Rating (SCCR) Noise Filtering -20db to -40dB -20db to -40dB -20db to -40dB Voltage Protection Rating (VPR) Protection Modes 3 Diagnostics Indicator Light, Audible Alarm Joules Rating 560 560 Mechanical Specifications Terminal Accom. #12-#18 AWG #20-#16 AWG Environmental Specifications Flammability 94V-2 94V-2 Operating Temperature -10C to 60C Storage Temperature -20C to 85C Material Specifications Face Material Polycarbonate Body Material Polycarbonate Body Material Polycarbonate Dolycarbonate Line Contacts Nickel-plated brasss Standards & Certifications Standards & Certifications Recognized Component NEMA WD-6 ANSI C-73 NOM 57 57		150V	150V			
Rating (SCCR) Noise Filtering -20db to -40dB		9kA (18kA)	9kA (18kA)			
Voltage Protection Rating (VPR) Protection Modes 3 Diagnostics Indicator Light, Audible Alarm Joules Rating 560 Mechanical Specifications Terminal Accom. #12-#18 AWG Environmental Specifications Flammability Operating Temperature -10C to 60C Storage Temperature -20C to 85C Material Specifications Face Material Body Material Polycarbonate Polycarbonate Body Material Polycarbonate Nickel-plated brasss Brass Standards & Certifications Recognized Component NEMA WD-6 ANSI C-73 C-73 NOM Simple Stooy, L-G: 600V, N-G: 600V Brass Body Material Specifications Polycarbonate C-73 C-73 NOM		NA	NA			
Rating (VPR) Protection Modes 3 Diagnostics Indicator Light, Audible Alarm Joules Rating 560 Mechanical Specifications Terminal Accom. #12-#18 AWG #20-#16 AWG Environmental Specifications Flammability 94V-2 94V-2 Operating Temperature -10C to 60C Storage Temperature -20C to 85C -20C to 85C Material Specifications Face Material Polycarbonate Body Material Polycarbonate Polycarbonate Line Contacts Nickel-plated brasss Brass Standards & Certifications Recognized Component NEMA WD-6 WD-6 ANSI C-73 C-73 NOM S50 Indicator Light Indicator	Noise Filtering	-20db to -40dB	-20db to -40dB			
Diagnostics Indicator Light, Audible Alarm 560 560 Mechanical Specifications Terminal Accom. #12-#18 AWG #20-#16 AWG Environmental Specifications Flammability 94V-2 94V-2 Operating Temperature -10C to 60C -10C to 60C Storage Temperature -20C to 85C -20C to 85C Material Specifications Face Material Polycarbonate Polycarbonate Body Material Polycarbonate Polycarbonate Line Contacts Nickel-plated brasss Brass Standards & Certifications Standards & Certifications Agency Certifications UL 498, UL 1449 3rd Edition Recognized Component NEMA WD-6 WD-6 ANSI C-73 C-73 NOM 57 57						
Joules Rating 560 560 Mechanical Specifications Terminal Accom. #12-#18 AWG #20-#16 AWG Environmental Specifications Flammability 94V-2 94V-2 Operating Temperature -10C to 60C -10C to 60C Storage Temperature -20C to 85C -20C to 85C Material Specifications Face Material Polycarbonate Polycarbonate Body Material Polycarbonate Polycarbonate Line Contacts Nickel-plated brasss Brass Standards & Certifications Agency Certifications UL 498, UL 1449 3rd Edition Recognized Component NEMA WD-6 WD-6 ANSI C-73 C-73 NOM 57 57	Protection Modes	3	3			
Mechanical SpecificationsTerminal Accom.#12-#18 AWG#20-#16 AWGEnvironmental SpecificationsFlammability94V-294V-2Operating Temperature-10C to 60C-10C to 60CStorage Temperature-20C to 85C-20C to 85CMaterial SpecificationsPolycarbonatePolycarbonateBody MaterialPolycarbonatePolycarbonateLine ContactsNickel-plated brasssBrassStandards & CertificationsUL 498, UL 1449 3rd Edition Recognized ComponentUL 498, CURus 1449 3rd Edition 	Diagnostics		Indicator Light			
Terminal Accom. #12-#18 AWG #20-#16 AWG Environmental Specifications Flammability 94V-2 94V-2 Operating Temperature -10C to 60C -10C to 60C Storage Temperature -20C to 85C -20C to 85C Material Specifications Face Material Polycarbonate Polycarbonate Body Material Polycarbonate Polycarbonate Line Contacts Nickel-plated brasss Brass Standards & Certifications VUL 498, UL 1449 3rd Edition Recognized Component NEMA WD-6 WD-6 ANSI C-73 C-73 NOM 57 57	Joules Rating	560	560			
Flammability 94V-2 94V-2 Operating Temperature -10C to 60C -10C to 60C Storage Temperature -20C to 85C -20C to 85C Material Specifications Face Material Polycarbonate Polycarbonate Body Material Polycarbonate Polycarbonate Line Contacts Nickel-plated brasss Brass Standards & Certifications Agency Certifications UL 498, UL 1449 3rd Edition Recognized Component NEMA WD-6 WD-6 ANSI C-73 C-73 NOM 57 57	Mechanical Specification	ns				
Flammability 94V-2 94V-2 Operating Temperature -10C to 60C -10C to 60C Storage Temperature -20C to 85C -20C to 85C Material Specifications Face Material Polycarbonate Polycarbonate Body Material Polycarbonate Polycarbonate Line Contacts Nickel-plated brasss Brass Standards & Certifications UL 498, UL 1449 3rd Edition Recognized Component NEMA WD-6 WD-6 ANSI C-73 C-73 NOM 57 57	Terminal Accom.	#12-#18 AWG	#20-#16 AWG			
Operating Temperature -10C to 60C -10C to 60C Storage Temperature -20C to 85C -20C to 85C Material Specifications Face Material Polycarbonate Polycarbonate Body Material Polycarbonate Polycarbonate Line Contacts Nickel-plated brasss Brass Standards & Certifications UL 498, UL 1449 3rd Edition Recognized Component NEMA WD-6 WD-6 ANSI C-73 C-73 NOM 57 57	Environmental Specifica	tions				
Storage Temperature -20C to 85C -20C to 85C Material Specifications Face Material Polycarbonate Polycarbonate Body Material Polycarbonate Polycarbonate Line Contacts Nickel-plated brasss Brass Standards & Certifications Agency Certifications UL 498, UL 1449 3rd Edition Recognized Component NEMA WD-6 WD-6 ANSI C-73 C-73 NOM 57 57	Flammability	94V-2	94V-2			
Material Specifications Face Material Polycarbonate Polycarbonate Body Material Polycarbonate Polycarbonate Line Contacts Nickel-plated brasss Brass Standards & Certifications Agency Certifications UL 1498, UL 1449 3rd Edition Recognized Component cURus 1449 3rd Edition Listed NEMA WD-6 WD-6 ANSI C-73 C-73 NOM 57 57	Operating Temperature	-10C to 60C	-10C to 60C			
Face Material Polycarbonate Polycarbonate Body Material Polycarbonate Polycarbonate Line Contacts Nickel-plated brasss Brass Standards & Certifications Agency Certifications UL 498, UL 1449 3rd Edition Recognized Component UL 498, CURUS 1449 3rd Edition Listed NEMA WD-6 WD-6 ANSI C-73 C-73 NOM 57 57	Storage Temperature	-20C to 85C	-20C to 85C			
Body Material Polycarbonate Polycarbonate Line Contacts Nickel-plated brasss Brass Standards & Certifications Agency Certifications UL 498, UL 1449 3rd Edition Recognized Component NEMA WD-6 WD-6 ANSI C-73 C-73 NOM 57 57	Material Specifications					
Line Contacts Nickel-plated brasss Brass Standards & Certifications Agency Certifications UL 498, UL 1449 3rd Edition Recognized Component NEMA WD-6 WD-6 ANSI C-73 C-73 NOM S7 S7	Face Material	Polycarbonate	Polycarbonate			
Standards & Certifications Agency Certifications UL 498, UL 1449 3rd Edition Recognized Component UL 498, CURus 1449 3rd Edition Listed NEMA WD-6 WD-6 ANSI C-73 C-73 NOM 57 57	Body Material	Polycarbonate	Polycarbonate			
Agency Certifications UL 498, UL 1449 3rd Edition Recognized Component NEMA WD-6 WD-6 ANSI C-73 C-73 NOM S7 S7	Line Contacts	Nickel-plated brasss	Brass			
Agency Certifications UL 1449 3rd Edition Recognized Component cURus 1449 3rd Edition Listed NEMA WD-6 WD-6 ANSI C-73 C-73 NOM 57 57	Standards & Certifications					
ANSI C-73 C-73 NOM 57 57	Agency Certifications	UL 1449 3rd Edition	cURus 1449 3rd Edition			
NOM 57 57	NEMA	WD-6	WD-6			
	ANSI	C-73	C-73			
Warranty	NOM	57	57			
	Warranty					
Product Warrant 10-Year Limited	Limited					

Ordering Information

Catalog Number	Description
3880-DIN	Hospital Grade Surge Protective Duplex Receptacle, Single-phase, DIN rail mount
3801-DIN	Surge Protective Single Receptacle, Single-phase, DIN rail mount



Low Voltage (DC) Power Surge Protective Modules

Leviton's 3800 Series DC surge protective devices are designed for mounting in standard equipment cabinets where surge suppression is desired for the enclosed equipment. Compact black-box styling coordinates with other mounted equipment. The MOV-based suppression circuitry provides optimum clamping. Available in standard equipment mount and DIN-rail mount configurations.







3800 Series UL Recognized Components

- MOV-based suppression circuitry provides optimum clamping
- Wired-in equipment cabinet surge protection for 12V, 24V and 48V DC applications
- Terminal Block connections for 22AWG to 14AWG conductors
- Manufactured to ISO 9001:2000 standards
- 10-year Limited Product Warranty

Ordering Information

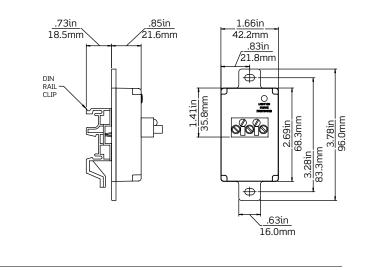
Catalog Number	Voltage Rating	Connection
3812-DIN	12V DC	Terminal Block, DIN rail Mount
3824-DIN	24V DC	Terminal Block, DIN rail Mount
3824-WM	24V DC	Terminal Block, Standard Equipment Mount
3848-DIN	48V DC	Terminal Block, DIN rail Mount
3848-WM	48V DC	Terminal Block, Standard Equipment Mount
3848-0EM	48V DC	Pigtail Connection, Standard Equipment Mount

Dimensions and Specifications for: 3800 Low Voltage Power Series

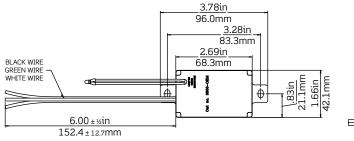
Catalog Number	3812-DIN	3824-DIN 3824-WM	3848-DIN 3848-WM 3838-OEM"		
Performance Data					
Maximum DC Operating Voltage	13.2VDC 26.4VDC 52.8V				
Breakdown Voltage 100V/µsec	14.7 – 19.8 V	33.1 – 38.2 V	51.8 - 71.8 V		
Maximum Surge Current 10 x 1000µsec	10A	10A	10A		
Maximum Capacitance	4.8µf	4.8µf	4.8µf		
UL497B Clamping	21V	37V	71V		
Material Specifications					
Case Material	Polycarbonate				
DIN Rail Material		Polycarbonate			
Environmental Specifications					
Operating Temperature	-10°C to 60°C				
Storage Temperature	-20°C to 85°C				
Relative Humidity	20% - 90% non-condensing				
Altitude	15,000 ft				
Standards & Certifications					
UL	497B				
CSA	C22.2				
Warranty					
Product Warranty	10-Year Limited				

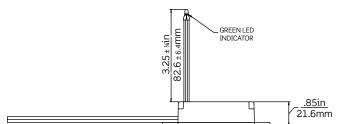
Catalog Number 38xx-WM 85in 21.66in 42.2mm 83in 21.8mm 21

Catalog Number 38xx-DIN



Catalog Number 38xx-0EM





Low-Voltage (DC) Data Line Surge Protective Modules

Leviton's 3400/3800 Series surge protective modules are designed to provide application-specific surge protection for factory automation and industrial control devices. They are available in various DC voltage configurations, connection types and mounting styles.





3400/3800 Series Modules

- Designed for mounting in standard equipment cabinets
- Wired-in surge protection for PLCs and other data networking devices
- Withstands surges at PLC devices in harsh industrial and high EMI environments
- Low clamping voltage
- Manufactured to ISO 9001:2000 standards
- 10-Year Limited Product Warranty

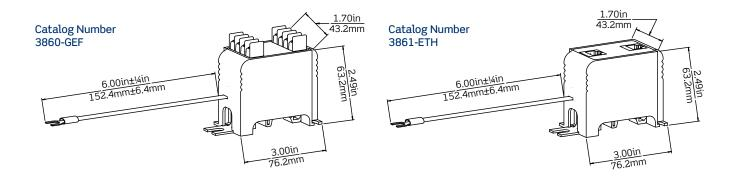
Ordering Information

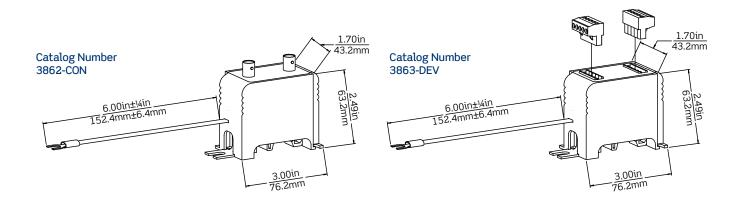
Catalog Number	Description	Voltage Rating	Application
3420-9	SPD with 3-Pin Header Connector, Surface Mount	9.6V DC	Devices operating on Allen-Bradley 4-20ma Signal Loop networks and other related protocols, 9V
3420-35	SPD with 3-Pin Header Connector, Surface Mount	38.5V DC	Devices operating on Allen-Bradley 4-20ma Signal Loop networks and other related protocols, 35V
3803-485	SPD with 6-Pin Header Connector, Surface Mount	9.6V DC	Devices operating on Allen-Bradley DH-485 networks and other related protocols
3803-DHP	SPD with 3-Pin Header Connector, Surface Mount	9.6V DC	Devices operating on Allen-Bradley "Blue Hose" networks and other related protocols
3803-MOD	SPD with 3-Pin Header Connector, Surface Mount	9.6V DC	Devices operating on Modbus and Modbus Plus networks and other related protocols
3860-GEF	SPD with 4-Position Terminal Block, Surface & DIN Rail Mount	100V DC	Devices operating on GE Fanuc Control Bus networks and other related protocols
3861-ETH	SPD with RJ-45 Connector, Surface & DIN Rail Mount	19.8V DC	Devices operating on Allen-Bradley Ethernet PLC ports and CAT 3 networks and other related protocols
3862-CON	SPD with BNC Connector, Surface & DIN Rail Mount	9.18V DC	Devices operating on Allen-Bradley ControlNet networks, CCTV and other related protocols
3863-DEV	SPD with 5-Pin Header Connector, Surface & DIN Rail Mount	19.8V DC	Devices operating on DeviceNet networks and other related protocols

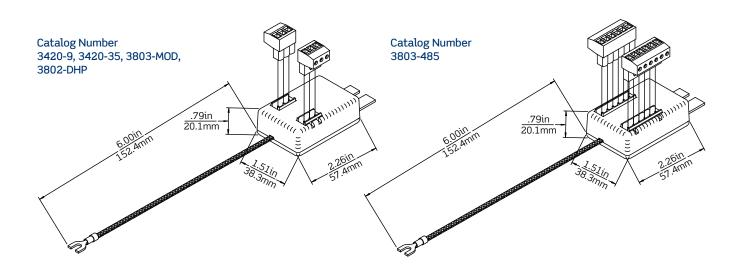
Specifications for: 3400/3800 Series Low Voltage Data Line Surge Protection Modules

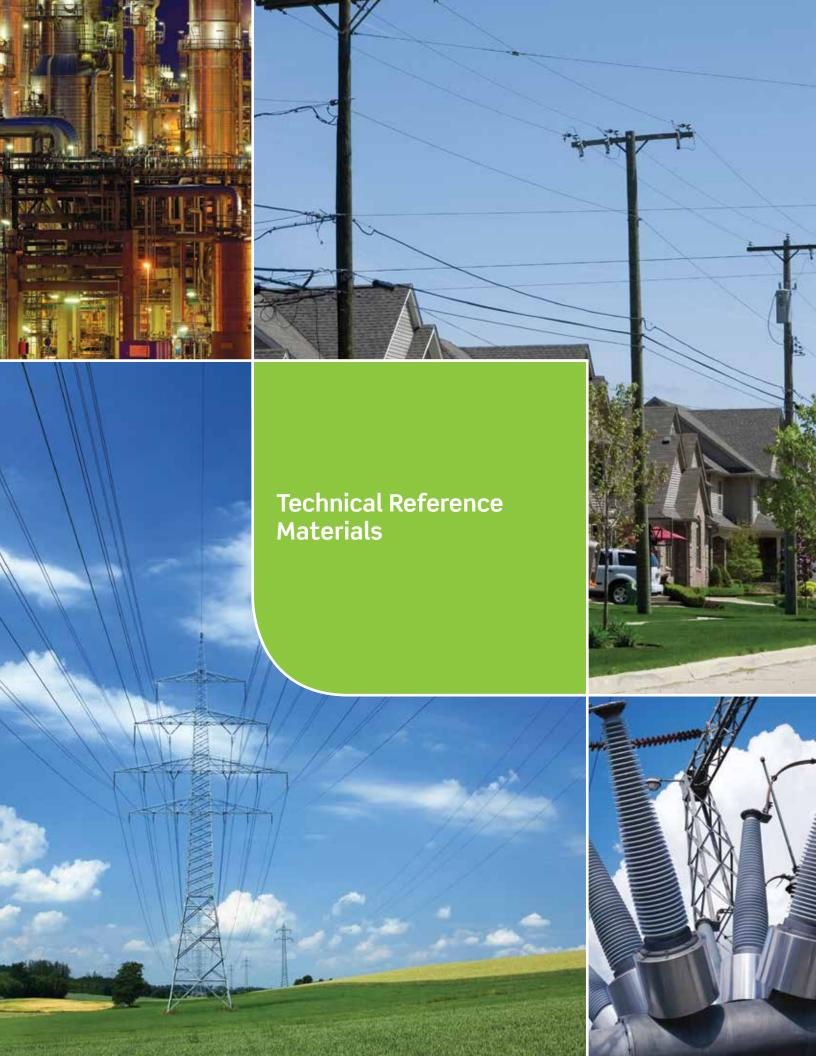
Catalog Number	3420-9	3420-35	3803-485	3803-DHP	3803-MOD	3860-GEF	3861-ETH	3862-CON	3863-DEV
Performance	Data								
Maximum DC Operating Voltage	(-)4.5 to 4.5	30VDC (V+ to G)	(-)4.5 to 4.5	(-)4.5 to 4.5	(-)4.5 to 4.5	100.4VDC (L-G) 16.4VDC (L-Shield)	19.8VDC (L-G) 5.6VDC (L-L)	9.18VDC (L-G) 9.18VDC (L-Shield)	19.8VDC (L-G) 5.6VDC (L-L)
Clamping Voltage	12Vpk	48Vpk	12Vpk	12Vpk	12Vpk	205.4Vpk (L-G) 60.7Vpk (L-Shield)	119Vpk (L-G) 56Vpk (L-L)	62.4Vpk (L-G) 36.8Vpk (L-Shield)	119Vpk (L-G) 56Vpk (L-L)
Maximum Surge Current	1kA	1kA	1kA	1kA	1kA	1kA	1kA	1kA	1kA
Maximum Capacitance	53pF (L-G) 53pF (L-L)	53pF (L-G) 53pF (L-L)	53pF (L-G) 53pF (L-L)	14.48pF (L-G) 7.48pF (L-L)	73pF (L-G) 2.2pF (L-L)	20pF (L-G) 20pF (L-L)	20pF (L-G) 20pF (L-L)	30pF (L-L)	20pF (L-L)
Material Spe	cifications								
Case Material	ABS	ABS	ABS	ABS	ABS	Polycarbonate	Polycarbonate	Polycarbonate	Polycarbonate
Base-Plate Material				Brushed Brass	Brushed Brass	_	_	_	_
DIN Rail Material	_	_	_	_	Polycarbonate	Polycarbonate	Polycarbonate	Polycarbonate	Polycarbonate
Ground Tab Material	Plated Steel	Plated Steel	Plated Steel	Plated Steel	_	Tin-plated Brass	Tin-plated Brass	Tin-plated Brass	Tin-plated Brass
Environment	al Specification	ns							
Operating Temperature	-40°C to 60°C	-40°C to 60°C	-40°C to 60°C	-40°C to 60°C	-40°C to 60°C	-10°C to 85°C	-10℃ to 85℃	-10°C to 85°C	-10°C to 85°C
Storage Temperature	-40°C to 90°C	-40°C to 90°C	-40°C to 90°C	-40°C to 90°C	-40°C to 90°C	-20°C to 85°C	-20°C to 85°C	-20°C to 85°C	-20°C to 85°C
Relative Humidity	0 to 95% Non-Condensing								
Altitude	-1,000ft to 15,000ft								
Standards &	Certifications								
UL	497B Listed								
CE	Marked								
Warranty									
Product Warranty	10-Year Limited								

Dimensions for: 3400/3800 Series Surge Protection Modules









Applicable Codes & Standards Regarding Medical Grade Power Strips

What is a Medical Grade Power Strip?

It is a power strip for use with medical equipment and with medical approval under the UL guidelines. They are intended for use inside Patient Care Areas and specifically within the 6 foot perimeter of the patient, known as the Patient Care Vicinity. Medical Grade Power Strips must meet the following criteria:

- Approval to one or more of the following safety standards: UL 60601-1, IEC 60601-1-1, EN 60601-1, CAN/CSA C22.2 No.601-1-M90, CAN/CSA C22.2 No.601.1S1-94, and CAN/CSA C22.2 No.601.1B-98
- Contain splash-resistant outlet covers that can only be opened with the use of tools (for patient safety), as required by UL to prevent the inadvertent connection of equipment with standard plugs by unqualified personnel
- Verify that leakage current and other critical specifications meet medical standards; if there are no leakage-current specifications, the strips may not be approved for medical use

Medical Grade Power Strips should <u>NOT</u> be confused with power strips that simply contain hospital grade plugs and receptacles. However, those types of strips may be used <u>outside</u> of Patient Care Areas within a health care facility.

Leviton's Medical Grade
Power Strips conform to
the guidelines and
specifications prescribed
in all applicable Codes
& Standards, including
the provisions within
UL 60601-1 that require
specific performance
within the Patient
Care Vicinity.



Codes & Standards

NFPA 99 - Health Care Facilities Code

Establishes criteria for levels of health care services or systems based on risk to the patients, staff, or visitors in health care facilities to minimize the hazards of fire, explosion, and electricity. Requirements address installation, inspection, testing, maintenance, performance, and safe practices for facilities, material, equipment, and appliances.

NFPA 70 (National Electric Code) Article 517 - Health Care Facilities

The provisions of this article shall apply to electrical construction and installation criteria in health care facilities that provide services to human beings. The requirements not only apply to single-function buildings but are also intended to be individually applied to their respective forms of occupancy within a multifunction building.

UL 60601-1, CSA C22.2 No. 60601-1 - Medical Electrical Equipment, Part 1: General Requirements for Safety

Specifies general requirements for the safety of MEDICAL ELECTRICAL EQUIPMENT and to serve as the basis for the safety requirements of Particular Standards.

UL 60950-1, CSA C22.2 No. 60950-1 - Information Technology Equipment - Safety, Part 1: General Requirements

Specifies requirements intended to reduce risks of fire, electric shock or injury for the OPERATOR and layman who may come into contact with the equipment and, where specifically stated, for SERVICE PERSONNEL.

UL 1363A, CSA C22.2 No. 21 - Special Purpose Relocatable Power Taps

These requirements cover Special Purpose Relocatable Power Taps intended for indoor use only, with medical equipment, where the medical equipment is intended to be used in General Patient Care Areas or Critical Patient Care Areas as defined by Article 517 of the National Electrical Code for Health Care Facilities, to supply power to plug-connected components of a movable equipment assemblies that is rack-, table-, or pedestal-mounted.

UL 1449 3rd Edition, CSA C22.2 No. 8 - Surge Protective Devices

These requirements cover Surge Protective Devices designed for repeated limiting of transient voltage surges as specified in the standard on 50 or 60 Hz power circuits not exceeding 1000 V.

NOM (Norma Oficial Mexicana) - Mexican Electrical Code

Patient Care Areas: As defined in NFPA 99 - 2012 Edition

Patient Care Vicinity (Illustrated below)

A space, within a location intended for examination and treatment of patients, extending 6 feet (1.8 m) beyond the normal location of the bed, chair, table, treadmill, or other device that supports the patient during examination and treatment and extending vertically 7.5 feet (2.3 m) above the floor.



Patient Care Room

Any room of a health care facility wherein patients are intended to be examined or treated.

Patient Care Rooms can be divided into several categories:

Basic Care Room

Room in which failure of equipment or a system is not likely to cause injury or death of patients or caregivers. This includes examination or treatment rooms in clinics, medical and dental offices, nursing homes, and limited care facilities.

General Care Room

Room in which failure of equipment or a system is likely to cause minor injury or death of patients or caregivers. This includes inpatient bedrooms, dialysis rooms, procedural rooms, and similar rooms.

Critical Care Room

Room in which failure of equipment or a system is likely to cause major injury or death of patients or caregivers. This includes rooms where patients are typically intended to be subjected to invasive procedures and are connected to line-operated, patient care related appliances. Examples are intensive care or critical care rooms, operating rooms, delivery rooms, trauma rooms and similar rooms.

Support Room

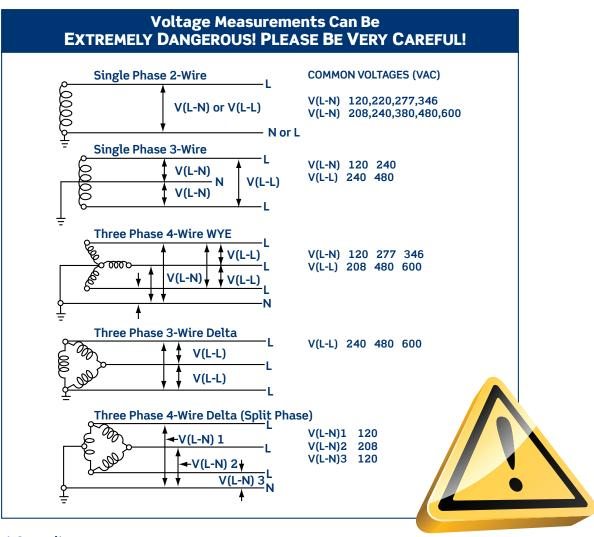
Room in which failure of equipment or a system is not likely to have a physical impact on patients or caregivers. This includes waiting rooms, utility rooms, laboratories, morgues and similar rooms.

Accurate Assessment of Electrical Systems

Accurate Assessment of Electrical Systems

Precise identification of the electrical system is critical in the proper selection and application of the most effective surge protective device. Since SPD performance is directly related to nominal line-voltage parameters, line voltage measurements should always be taken by a qualified electrician before the SPDs are specified and installed. Measurements should be taken even when the electrical system configuration is known.

The figure below shows some common electrical systems used throughout the USA and Canada. Specific systems present in a given facility should be identified by measuring with a voltage meter across each line to neutral, and line to line. The readings should be written down and referred to when ordering the required SPDs.



Surge Current Capacity

The surge current capacity of an SPD is the maximum surge current the SPD device is capable of surviving on a single impulse basis without suffering degradation of performance of more than 10 percent. It is required to be listed by mode (in kA), since the number and type of components in any SPD may vary by mode. It can also be stated by phase.

Modes of Protection - Per Mode and Per Phase

A "mode" is a potential path for a surge to be diverted to (e.g. L-N, L-G, N-G). The number of modes depends on the configuration of the electrical system (single phase, 3-phase WYE, 3-phase Delta, etc.). The per-phase rating is the total surge current capacity connected to a given phase conductor.

Calculating "surge current per phase"

The per-phase rating is the total surge current capacity connected to a given phase conductor. For example in a WYE system, L1-N and L1-G modes are added together because surge current can flow on either parallel path. If the device has only one mode (e.g., L1-G), then the per-phase rating is equal to the per-mode rating because there is no protection on the L1-N mode. The industry standard is to publish surge current "per phase" by summing modes L-N + L-G in a WYE system and L-L + L-G in Delta systems.

Glossary

Clamping Voltage (Also known as Let-Through Voltage)

The voltage at which a surge suppressor performs its suppression tasks such as diverting (shunt) the surge from line to ground or absorbing the excessive energy.

Common Mode

When relating to SPDs, common mode refers to surge protection components provided between L-G and N-G modes.

Maximum Continuous Operating Voltage (MCOV)

The maximum voltage that can be continuously applied to each mode of the SPD without degradation.

Maximum Surge Current Rating

The maximum 8x20us Surge Current Amps an SPD can withstand 1 time without performance degradation of more than 10%.

Nominal Discharge Current (IN)

The peak value of an 8/20 µs current waveform, selected by the manufacturer, for which an SPD (Type 1 or Type 2 only) remains functional after 15 surges - Type 1 devices require testing at 10 or 20 kA and Type 2 devices can be tested using a 3, 5, 10 or 20 kA.

Normal Mode

When relating to SPDs, normal mode refers to surge protection components provided between L-L and L-N modes.

Per Mode

A "mode" is a potential path for a surge to be diverted to (such as L-N, L-G, N-G).

Per Phase

The maximum amount of surge current a SPD can shunt to ground during a surge event on one phase.

Short Circuit Current Rating (SCCR)

The suitability of an SPD for use on an AC power circuit that is capable of delivering not more than a declared current at a declared voltage during a short circuit condition.

Surge

A short-duration overvoltage spike or disturbance on the ac power line, having duration of a few milliseconds or less.

Suppression Voltage Rating (SVR)

Term used to define the clamping voltage when subjected to the UL 1449 2nd Edition Measured Limited Voltage Test - this test has proven insufficient to adequately evaluate SPD performance, and has been replaced by the Voltage Protection Rating (VPR).

Temporary Overvoltage (TOV)

An overvoltage on the AC power line that is at a given location of relatively long duration (seconds, even minutes) .

Type 1 Surge Protection Device

Permanently connected SPDs intended for installation between the secondary of the service transformer and the line side of the service equipment overcurrent device, as well as the load side, including watt-hour meter socket enclosures and intended to be installed without an external overcurrent protective device.

Type 2 Surge Protection Device

Permanently connected SPDs intended for installation on the load side of the service equipment over current device; including SPDs located at the branch panel.

Type 3 Surge Protection Device

Point of utilization SPDs, installed at a minimum conductor length of 10 meters (30 feet) from the electrical service panel to the point of utilization, for example cord connected, direct plug-in, receptacle type and SPDs installed at the utilization equipment being protected.

Type 4 Surge Protection Device

Component assembly consisting of one or more Type 5 components together with a disconnect (integral or external) or a means of complying with the limited current tests.

Type 5 Surge Protection Device

Discrete component surge suppressors, such as MOVs that may be mounted on a PWB, connected by its leads or provided within an enclosure with mounting means and wiring terminations.

Voltage Protection Rating (VPR)

The new terminology for what was previously known as clamping voltage, suppression voltage rating (SVR), or let-through voltage. It represents the clamping voltage when subjected to the UL 1449 3rd Edition Measured Limited Voltage Test. This newly modified test is performed at significantly higher currents (6kV @ 3000A vs 6kV 500A) to more accurately reflect real world performance.

Limited Lifetime Warranty and Exclusions

Leviton warrants to the original consumer purchaser and not for the benefit of anyone else that this product at the time of its sale by Leviton is free of defects in materials and workmanship under normal and proper use during the lifetime of the product. Leviton's only obligation is to correct such defects by repair or replacement, at its option, if the product is returned prepaid, with proof of purchase date, and a description of the problem to Leviton Manufacturing Co., Inc., Att: Quality Assurance Department, 201 North Service Road, Melville, N.Y. 11747. This warranty excludes and there is disclaimed liability for labor for removal of this product or reinstallation. This warranty is void if this product is installed improperly or in an improper environment, overloaded, misused, opened, abused, or altered in any manner, or is not used under normal operating conditions or not in accordance with any labels or instructions. There are no other or implied warranties of any kind, including merchantability and fitness for a particular purpose. Leviton is not liable for incidental, indirect, special, or consequential damages, including without limitation, damage to, or loss of use of, any equipment, lost sales or profits or delay or failure to perform this warranty obligation. The remedies provided herein are the exclusive remedies under this warranty, whether based on contract, tort or otherwise.

Limited Ten Year Warranty and Exclusions

Leviton warrants to the original consumer purchaser and not for the benefit of anyone else that this product at the time of its sale by Leviton is free of defects in materials and workmanship under normal and proper use for ten years from the purchase date. Leviton's only obligation is to correct such defects by repair or replacement, at its option, if within such ten year period the product is returned prepaid, with proof of purchase date, and a description of the problem to Leviton Manufacturing Co., Inc., Att: Quality Assurance Department, 201 North Service Road, Melville, New York 11747. This warranty excludes and there is disclaimed liability for labor for removal of this product or reinstallation. This warranty is void if this product is installed improperly or in an improper environment, overloaded, misused, opened, abused. or altered in any manner, or is not used under normal operating conditions or not in accordance with any labels or instructions. There are no other or implied warranties of any kind, including merchantability and fitness for a particular purpose, but if any implied warranty is required by the applicable jurisdiction, the duration of any such implied warranty, including merchantability and fitness for a particular purpose, is limited to ten years. Leviton is not liable for incidental, indirect, special, or consequential damages, including without limitation, damage to, or loss of use of, any equipment, lost sales or profits or delay or failure to perform this warranty obligation. The remedies provided herein are the exclusive remedies under this warranty, whether based on contract, tort or otherwise.

Product Family	Product Series	Product Warranty
Meter Socket Surge Arrester	50240 Series	Lifetime Limited Product Warranty
Secondary Surge Arrester	55000 Series	Lifetime Limited Product Warranty
	74000 Series	Lifetime Limited Product Warranty
	75000 Series	Lifetime Limited Product Warranty
	57000 Series	Lifetime Limited Product Warranty
	52000 Series	Lifetime Limited Product Warranty
Surge Panels	47000 Series	Lifetime Limited Product Warranty
Surge ranets	37000 Series	Lifetime Limited Product Warranty
	42000 Series	Lifetime Limited Product Warranty
	32000 Series	Lifetime Limited Product Warranty
	51120 Series	Lifetime Limited Product Warranty
	51110 Series	10-Year Limited Product Warranty
Surge Receptacles	5280, 7280, 8280, 8281, 5380, 7380, 8380 & 8381 Series	10-Year Limited Product Warranty
	Four-In-One (5480, 5490, 8480 & 8490 Series)	10-Year Limited Product Warranty
Wall Plug-Ins	3500 Series	10-Year Limited Product Warranty
	S1000 Series	Lifetime Limited Product Warranty
Surge Strips	S2000 Series	Lifetime Limited Product Warranty
ori ge ori tho	5100 Series	Lifetime Limited Product Warranty
	5300 Series	Lifetime Limited Product Warranty
Surge Modules	51005, 51010, 51015, 51020, 51240 & 3800 Series	10-Year Limited Product Warranty

Product Family	Product Series	Connected Equipment Policy Duration	Connected Equipment Coverage Maximum
Meter Socket Surge Arrester	50240-MSA	Lifetime Limited	\$10,000
Secondary Surge Arrester	55240	Lifetime Limited	\$10,000
Surge Panels	51120-1, 51120-3R	Lifetime Limited	\$25,000
	S1000 Series	Lifetime Limited	\$10,000
Curan Chrima	S2000 Series	Lifetime Limited	\$25,000
Surge Strips	5100 Series	Lifetime Limited	\$5,000
	5300 Series	Lifetime Limited	\$25,000
Wall Plug-Ins	5100 Series	Lifetime Limited	\$5,000

"True Whole House Surge Protection" Limited Warranty

Service Entrance: Up to \$25,000 for Connected Equipment Limited Lifetime Product Replacement

L	Lifetime Connected Equipment Protection			
\$25,000	51120-1, 51120-3R, S2000 Series, 5300 Series			
\$10,000	50240-MSA, 55240-ASA, S1000 Series			
\$5,000	5100 Series, 3500 Series			

This warranty is for the benefit of the original consumer purchaser only and will continue for as long as such original purchaser uses the Leviton Surge Protective Device stated within this warranty program.

PRODUCT COVERAGE

Limited Lifetime on materials and workmanship on 5100 series, 5300 series, 51000 series, 52000 series, 3500 series, 50240-MSA, 55240-ASA and 51120-1/-3R surge protective devices. Subject to the provision below, this warranty covers all defects in workmanship or materials in you Leviton SPD. If the SPD is damaged by a power surge and Leviton determines that such damage was caused by the performance failure of the Leviton surge suppressor, Leviton will, at its option, repair or replace the unit

CONNECTED EQUIPMENT COVERAGE

The Leviton "True Whole-House Surge Protection" program provides the following connected equipment coverage:

- 1. Meter Base (50240-MSA) and Surge Module (55240-ASA):

 Maximum coverage per household up to \$10,000 to repair or replace (whichever is less) residential equipment which sustain surge damage. Residential equipment includes: washer, dryer, stove, refrigerator, freezer, dishwasher, microwave oven, LCD or plasma TV, surround sound system, DVD, DVR and Indoor HVAC equipment. This portion of the warranty applies to electromechanical components and to any microprocessor components. Coverage is applicable only when the Service Entrance SPD (1) was active and fully functional immediately prior to the claim event, and (2) sustained surge damage as a result of the claim event and (3) is installed within 100 feet of conductor of structure being protected. The Cat. No. 55240-ASA will provide \$1,000 connected equipment for well-pumps.
- 2. Panel-Mount Service Entrance SPD (51120-1/-3R): Up to \$25,000 to repair or replace (whichever is less) properly connected residential equipment damaged as the result of SPD failure (the SPD must also sustain surge damage).
- 3. Plug Strips: (a.) \$2000 and \$300 Series: Up to \$5,000, (b.) \$1000 Series: Up to \$10,000, and (c.) \$100 Series: Up to \$5,000 to repair or replace (whichever is less) properly connected residential equipment damaged as the result of SPD failure (the SPD must also sustain surge damage).
- 4. Plug-In Adapters: Up to \$5,000 to repair or replace (whichever is less) properly connected residential equipment damaged as the result of SPD failure (the SPD must also sustain surge damage).

The above remedy is your exclusive remedy under this warranty, whether based on contract, tort, including negligence or otherwise. Claims must be made within 30 days of damage or loss. Leviton reserves the right to audit the damage site and/or cost of repairs and may require a proof of loss notarized by claimant.

WHAT IS A "POWER SURGE"?

"Power Surge" means an electrical transient or spike on the AC power or communication lines, including those caused by indirect lighting, against which surge suppressors of this type are generally designed to protect as recognized by industry standards.

WARRANTY CLAIM PROCEDURES

If any of the SPD products have defects or sustain damage covered by your "True Whole-House Surge Protection" warranty, call Leviton at 1-800-323-8920. To file a claim for power surge damage to connected equipment:

- 1. Meter Base (50240-MSA) & Surge Arrester (55240-ASA): If Red Light is ON Call Utility for replacement of unit. Send the damaged Leviton SPD product(s), freight pre-paid, to Leviton Manufacturing for testing and confirmation of damage.
- 2. Surge Panels (51120-1, 51120-3R): If Red Light is ON Call an electrician for replacement of unit. Send the damaged Leviton SPD product(s), freight pre-paid, to Leviton Manufacturing for testing and confirmation of damage.
- Power Strips & Plug-In's: Send the damaged Leviton SPD product(s), freight pre-paid, to Leviton for testing and confirmation of damage.
- 4. After Leviton confirms SPD damage, have damaged equipment repaired at an authorized service center.
- Submit receipts along with your claim package to Leviton Manufacturing Co. Inc., 201 North Service Road, Melville, NY 11747, ATTN: CQA
- 6. Leviton reserves the right to repair or replace equipment at the prorated fair market value of the equipment damaged.

WHAT DOESN'T THIS WARRANTY COVER?

This warranty will not apply to any defects or damage to the Leviton SPD or any properly connected equipment arising because: (1) The Leviton SPD was tampered with, modified or altered in any way, or (2) the Leviton SPD or the connected equipment was not used under normal operating conditions or in accordance with any labels or instructions. This warranty does not cover any damage to properly connected equipment resulting from a cause other than a "power surge." This warranty specifically does not cover damage associated with a sustained over-voltage; equipment installed outdoors, vandalism, theft, normal wear and tear, obsolescence, abuse or catastrophic events.

This specifically excludes sprinkler systems and hard-wired security alarm systems. Well-pumps are covered only when a 55240-ASA is installed directly at the equipment.

This warranty does not cover, garage door operators or outdoor equipment including outdoor HVAC units and window-mounted air conditioners.

Leviton disclaims liability for any installation labor, incidental, indirect, special or consequential damages, including, without limitation, lost business profits, loss of data and all freight, mileage, travel time, and insurance charges associated with warranty coverage claims arising out of the sale or use of the Leviton SPD or out of the performance (or failure or delay) of Leviton's warranty. Valid in U.S.A. and Canada.

Leviton Manufacturing Co., Inc.

201 N Service Rd, Melville, NY 11747

Telephone: 1-800-323-8920 • Fax: 1-800-832-9538

Tech Line (8:30AM-7:00PM E.S.T. Monday-Friday): 1-800-824-3005

Leviton Manufacturing of Canada, Ltd.

165 Hymus Blvd, Pointe-Claire, QC H9R 1E9 Telephone: 1-800-469-7890 • Fax: 1-800-563-1853

Leviton S. de R.L. de C.V.

Lago Tana 43, Col. Huichapan, Miguel Hidalgo, CP 11290 México DF Telephone: (+52) 55-5082-1040 • Fax: (+52) 55-5386-1797 • www.leviton.com.mx



