

# **Watertight Wiring Devices**

A complete collection of watertight devices for demanding industrial environments

# wetguard®



# wetguard®

# Leviton's Wetguard products are the most versatile and well-engineered watertight wiring devices on the market.

The Wetguard line consists of a comprehensive array of plugs, connectors, inlets, outlets, covers and an industry exclusive FD Box system that allows mounting of single-gang devices in multi-gang configurations.

### **Watertight Electrical Connections**

Wetguard devices are designed for industrial applications where electrical connections are exposed to wet locations such as outdoor weather or indoor washdown. They have IEC and NEMA watertight and dust-tight enclosure ratings and offer many significant advantages over competitive brands. A patented multi-point sealing system forms an impenetrable barrier against dirt and moisture providing the ultimate protection that you should expect from a watertight device.

### **Corrosion-Resistant**

Wetguard devices feature corrosion-resistant electroless nickel-coated brass blades, contacts, terminal screws and wiring clamps, and stainless steel assembly screws, making them ideal for use in wet and corrosive environments.

## Withstands Abuse in Harsh Environments

Wetguard devices are resistant to water, acids, alkalies, and many automotive and industrial lubricants and solvents. The plug and connector husk is molded to a bondable nylon body, providing a device that withstands physical abuse as well. In addition, the patented compression nut strain relief system ensures the integrity of the electrical connection and watertight seal.





### **Agriculture**

Agricultural operations typically expose electrical equipment and connections to wet conditions from weather, irrigation and washdown activities. Wetguard watertight devices provide secure electrical connectivity for equipment that also keeps the operators and livestock safe.



### Construction

Equipment on construction sites is constantly exposed to rain, snow, and mud, as well as physically harsh conditions. Wetguard watertight devices provide safe and secure electrical connections that withstand the rigors of this environment.



The washdown activity typically found in food and beverage processing facilities presents a challenge for keeping equipment running and operators safe. Wetguard watertight devices provide unsurpassed protection, maximizing uptime of equipment and safety to workers.











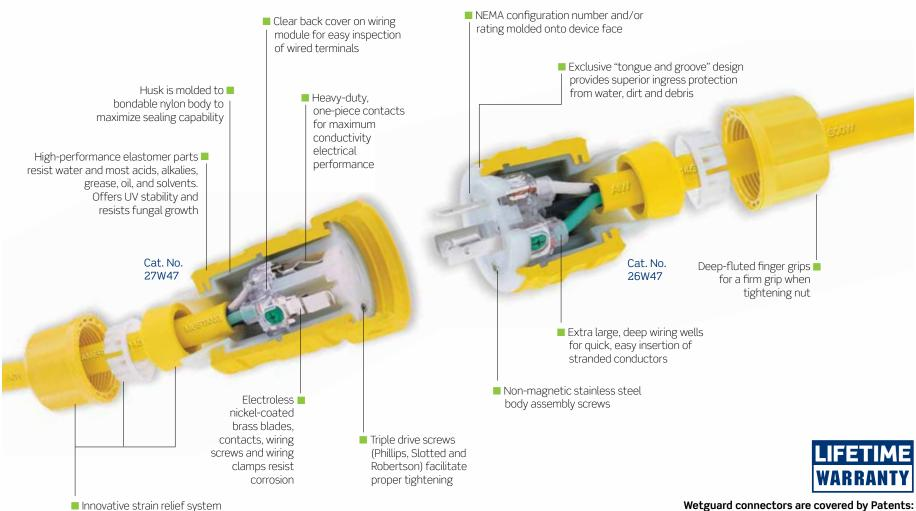
### **Water Treatment**

Water and sewage treatment plants, as well as other chemical processing facilities, typically subject electrical equipment and connections to both wet and corrosive environments. Wetguard watertight devices are constructed of materials that resist corrosion and damaging effects of chemical exposure.



# wetguard®

## **Plug & Connector Features:**



 Innovative strain relief system and compression nut provide a watertight seal and prevent cord slippage for multiple cord diameters Wetguard connectors are covered by Patents: U.S. 5,863,221 and 6,017,243 CAN 2,266,253 and 2,243,838 MEX 215,544 and 225,136

# Flanged Inlet/Outlet Features:



Wetguard inlets and outlets are covered by Patents: U.S. 5,863,221 CAN 2,243,838

MEX 225,136

# Single-Gang Switch Cover Features:

 Impact and chemical resistant
 Valox® PBT cover and handle provide extended life in abusive environments

Integrated |



Stainless steel mounting and assembly screws provide excellent corrosion resistance; triple-drive head facilitates proper tightening

### **FD Box Features:**

Rigid PVC construction provides excellent resistance to impact, water and chemicals found in harsh industrial environments

Cat. No. FDBX1-GY

Stainless steel device mounting plate with attached ground wire facilitates mounting of single receptacles and toggle switches



provide excellent corrosion

Corrosion-resistant brass threaded inserts for mounting covers





resistance

Boxes feature 1" diameter unthreaded conduit openings, — and include reducers for ¾" and ½" PVC conduit.

Also included are plugs for unused openings.

# wetguard®

### **FD Box System**

We are proud to introduce our new non-metallic FD Box System. Available in one-, two- and three-gang configurations, these heavy duty boxes are constructed of PVC, making them extremely durable and resistant to impact, chemicals, solvents and other harsh industrial conditions. And, they will readily accept PVC conduit.

1. The boxes feature 1" diameter unthreaded conduit openings, and include reducers for ¾" and ½" PVC conduit. They also include plugs for unused openings.

An external flange with mounting holes makes them excellent for wall mounting.

Our boxes comply with UL and CSA standards

and have enclosure ratings of NEMA Type 4, 4X, 12 and IEC IP66 watertight and dust-tight when used in conjunction with Leviton's Wetguard devices.


2. TPV gasket assures maximum watertight and dust-tight seal between frame and box.

3. Our patent-pending "modular" frame design allows the combining of a variety of single-gang devices in multi-gang configurations without the need for dedicated two-, and three-gang cover plates! This gives you the ability to create custom power distribution boxes specific to your needs.

4. Stainless steel device mounting plates with an 8-inch long, 12 AWG ground wire lead.

5. TPV gasket on all Wetguard covers assures maximum watertight and dust-tight seal between device cover and frame.

6. Single-gang Wetguard devices and covers fit in any frame position and provide excellent protection from water and dust ingress. Plus, our boxes feature up to 30% more volume than competitive boxes, making it easier to install devices.





Description	Box Volume	Conduit Openings	Color			
Description	box volume	Conduit Openings	Yellow	Gray		
Single-Gang FD Box with plugs and reducers	26.0 cu in/426 cu cm	2	FDBX1-Y	FDBX1-GY		
Two-Gang FD Box with plugs and reducers	67.3 cu in/1103 cu cm	4	FDBX2-Y	FDBX2-GY		
Three-Gang FD Box with plugs and reducers	109.1 cu in/1788 cu cm	6	FDBX3-Y	FDBX3-GY		

## 15 Amp Wetguard Straight Blade & Locking Devices

2-Pole, 2-Wire • 2-Pole, 3-Wire

Amp	Volt	NEMA Configura	ation	Plug	Plug Cap	Connector	Connector Cap	Single Outlet	Duplex Outlet	Single Inlet	Connector for Single Inlet	Single Receptacle	Receptacle Cover with Gasket
							8					C	S.
Straig	ht Blade	2-Pole, 2-	Wire De	evices									
15	125	1-15		14W04	14W*	15W04	50W50*	90W04-S	80W04-D	59W04	79W04-C		
Lockir	ng 2-Pole	, 2-Wire D	evices										
15	125	L1-15		24W04	14W*	25W04	50W50*	95W04-S	85W04-D	64W04	74W04-C		
Straig	ht Blade	2-Pole, 3-	Wire De	evices				,		, 			
15	125	5-15		14W47*	14W*	15W47*	50W50*	90W47-S	80W47-D	59W47	79W47-C	5261-CR	60W03*
15	250	6-15	<b>T</b> G	14W49	14W*	15W49	50W50*	90W49-S	80W49-D	59W49	79W49-C	5661-CR	60W03*
15	277	7-15	₩ G	14W34	14W*	15W34	50W50*						
15	347	24-15	G W	14W15		15W16	50W50*						
Lockin	g 2-Pole	, 3-Wire De	evices		<u>'</u>			<u>'</u>		, 			
15	125	L5-15	G G	24W47*	14W*	25W47*	50W50*	95W47-S	85W47-D	64W47	74W47-C	47CM-10	60W03*
15	250	L6-15	XX G	24W49	14W*	25W49	50W50*	95W49-S	85W49-D	64W49	74W49-C	45CM-60	60W03*
15	277	L7-15	(N)	24W34	14W*	25W34	50W50*	95W34-S	85W34-D	64W34	74W34-C	47CM-60	60W03*

NEMA configuration diagrams represent plug blade configuration.

\*Available in black. To order, add "-B" suffix to catalog number.

## 15 & 20 Amp Wetguard Straight Blade & Locking Devices

15A: 3-Pole, 3-Wire — 20A: 2-Pole, 2-Wire • 2-Pole, 3-Wire



Amp	Volt	NEMA Configur	ation	Plug	Plug Cap	Connector	Connector Cap	Single Outlet	Duplex Outlet	Single Inlet	Connector for Single Inlet	Single Receptacle	Receptacle Cover with Gasket
				PAT .			9						0
Straig	ht Blade 3	B-Pole, 3	-Wire De	vices									
15	125	Non-		14W07	14W*	15W07	50W50*	90W07-S	80W07-D	59W07	79W07-C		
10	250	NEMA		14007	1444	15007	3000	30W07-3	00W07-D	39007	79007-0		
Lockir	ng 3-Pole,	3-Wire [	Devices										
15	125	Non-		24W07	14W*	25W07	50W50*	95W07-S	85W07-D	64W07	74W07-C		
10	250	NEMA		24007	1400	23007	30W30	95007-3	03007-0	04007	74007-0		
Lockir	ng 2-Pole,	2-Wire D	Devices										
20	250	L2-20		26W07	26W*	27W07	50W50*	97W07-S	87W07-D	66W07	76W07-C		
Straig	ht Blade 2	2-Pole, 3	-Wire De	vices									
20	125	5-20	w I	14W33	14W*	15W33	50W50*	90W33-S		59W33	79W33-C	5361-CR	60W03*
20	250	6-20	<b>I</b> G	14W48	14W*	15W48	50W50*	90W48-S		59W48	79W48-C	5461-CR	60W03*
20	347	24-20	G W	14W17	14W*	15W18	50W50*						

## **20 Amp Wetguard Locking Devices**

2-Pole, 3-Wire • 3-Pole, 4-Wire

Amp	Volt	NEMA Configur	ation	Plug	Plug Cap	Connector	Connector Cap	Single Outlet	Duplex Outlet	Single Inlet	Connector for Single Inlet	Single Receptacle	Receptacle Cover with Gasket
							9					O	O.
Lockir	g 2-Pole, 3	B-Wire Do	evices										
20	125	L5-20	W* 1	26W47*	26W*	27W47*	50W52*	97W47-S		66W47	76W47-C	23CM-10	60W04*
20	250	L6-20	(X)	26W48*	26W*	27W48*	50W52*	97W48-S		66W48	76W48-C	23CM-20	60W04*
20	277	L7-20	( S	26W49	26W*	27W49	50W52*	97W49-S		66W49	76W49-C	23CM-30	60W04*
20	347	L24-20	( ) ( ) ( ) ( ) ( ) ( ) ( ) ( ) ( ) ( )	22W07	26W*	23W07	50W52*	93W07-S		68W29	78W29-C		
Lockir	ng 3-Pole, 3	3-Wire Do											
20	125/250	Non- NEMA	× W	26W08	26W*	27W08	50W52*	97W08-S		66W08	76W08-C	7310-B	60W04*
20	250	Non-	× L	20,400.0	OCIAI*	271400	FOMEO*						
10	600	NEMA	GR GR	26W08-G	26W*	27W08-G	50W52*						
Lockir	g 3-Pole, 4	4-Wire Do	evices										
20	125/250	L14-20		26W74*	26W*	27W74*	50W52*	97W74-S		66W74	76W74-C	24CM-10	60W04*
20	3Ø 250	L15-20	(x) fig	26W75*	26W*	27W75*	50W52*	97W75-S		66W75	76W75-C	24CM-20	60W04*
20	3Ø 480	L16-20		26W76*	26W*	27W76*	50W52*	97W76-S		66W76	76W76-C	24CM-30	60W04*

### 20 & 30 Amp Wetguard Locking Devices

20A: 4-Pole, 4-Wire • 4-Pole, 5-Wire — 30A: 2-Pole, 3-Wire • 3-Pole, 3-Wire



Amp	Volt	NEMA Configura	ation	Plug	Plug Cap	Connector	Connector Cap	Single Outlet	Duplex Outlet	Single Inlet	Connector for Single Inlet	Single Receptacle	Receptacle Cover with Gasket
				191			8					Ò,	
Lockir	ng 4-Pole,	4-Wire D	evices										
20	3ØY 120/208	Non- NEMA	× Z	26W09	26W*	27W09	50W52*	97W09-S		66W09	76W09-C	7410-B	60W04*
Lockir	ng 4-Pole,	5-Wire D	evices										
20	3ØY 120/208	L21-20	X W	26W81*	26W*	27W81*	50W52*	97W81-S		66W81	76W81-C	2510	60W04*
20	3ØY 277/480	L22-20	(X W)	26W82	26W*	27W82	50W52*	97W82-S		66W82	76W82-C	2520	60W04*
20	3ØY 347/600	L23-20	( Table 1)	26W83	26W*	27W83	50W52*	97W83-S		66W83	76W83-C	2530	60W04*
20	250	Non-	(7)	26W10	26W*	27W10	50W52*	97W10-S		66W10	76W10-C		60W04*
10	600	NEMA	( OG )	200010	20 W	27W10	30W3Z	97W10-5		00010	76W10-C		00004
Lockir	ng 2-Pole,	3-Wire D	evices										
30	125	L5-30		28W47*	28W*	29W47*	50W54*	99W47-S		68W47	78W47-C	26CM-10	60W05*
30	250	L6-30		28W48	28W*	29W48	50W54*	99W48-S		68W48	78W48-C	26CM-20	60W05*
30	277	L7-30	(W)	28W49	28W*	29W49	50W54*	99W49-S		68W49	78W49-C	2630	60W05*
Lockin	ng 3-Pole,	3-Wire D	evices										
30	125/250	Non- NEMA	× Ç	28W08	28W*	29W08	50W54*	99W08-S		68W08	78W08-C	3330	60W05*

NEMA configuration diagrams represent plug blade configuration.

\*Available in black. To order, add "-B" suffix to catalog number.

## **30 Amp Wetguard Locking Devices**

3-Pole, 4-Wire • 4-Pole, 4-Wire • 4-Pole, 5-Wire

Amp	Volt	NEMA Configura	ation	Plug	Plug Cap	Connector mates with Plug	Connector Cap	Single Outlet	Duplex Outlet	Single Inlet	Connector mates with Inlet	Single Receptacle	Receptacle Cover with Gasket
				131			9						O
Locki	ng 3-Pole,	4-Wire D	evices										
30	125/250	L14-30		28W74	28W*	29W74	50W54*	99W74-S		68W74	78W74-C	27CM-10	60W05*
30	3Ø 250	L15-30	(X) Jo	28W75	28W*	29W75	50W54*	99W75-S		68W75	78W75-C	27CM-20	60W05*
30	3Ø 480	L16-30	(X 7)	28W76*	28W*	29W76*	50W54*	99W76-S		68W76	78W76-C	2730	60W05*
30	3ØY 600	L17-30	X TG	28W77	28W*	29W77	50W54*	99W77-S		68W77	78W77-C	2740	60W05*
Locki	ng 4-Pole,	4-Wire D	evices		<u>'</u>								'
30	3ØY 120/208	Non- NEMA	W Z	28W09	28W*	29W09	50W54*	99W09-S		68W09	78W09-C	3430	60W05*
Locki	ng 4-Pole,	5-Wire D	evices										
30	3ØY 120/208	L21-30		28W81	28W*	29W81	50W54*	99W81-S		68W81	78W81-C	2810	60W05*
30	3ØY 277/480	L22-30	(XZ)	28W82	28W*	29W82	50W54*	99W82-S		68W82	78W82-C	2820	60W05*
30	3ØY 347/600	L23-30	X W Y C Z	28W83	28W*	29W83	50W54*	99W83-S		68W83	78W83-C	2830	60W05*

<sup>\*</sup>Available in black. To order, add "-B" suffix to catalog number.

## **Wetguard Individual Covers**

Cat #	Color	Description
COVER-S	Yellow	Single Gang Switch Cover and Gasket for 15 Amp - 40 Amp Toggle Switches, Including Leviton Manual Motor Starters
COVER-GS	Gray	Single Gang Switch Cover and Gasket for 15 Amp - 40 Amp Toggle Switches, Including Leviton Manual Motor Starters
WTCVD	Yellow	Wetguard Replacement Cover and Gasket for Wetguard Duplex Outlets Only
WTCVS-15	Yellow	Wetguard Replacement Cover and Gasket for 15 Amp and 20 Amp Straight and 15 Amp Locking Single Inlets and Outlets
WTCVS-20	Yellow	Wetguard Replacement Cover and Gasket for all 20 Amp Locking Single Inlets and Outlets
WTCVS-30	Yellow	Wetguard Replacement Cover and Gasket for all 30 Amp Locking Single Inlets and Outlets
WP459	Yellow	Wetguard Blank Plate and Gasket
60W03*	Yellow	Wetguard Replacement Cover and Gasket for 15 Amp and 20 Amp Straight Blade and 15 Amp Locking Box Mount Single Flush Receptacles
60W04*	Yellow	Wetguard Replacement Cover and Gasket for 20 Amp Locking Box Mount Single Flush Receptacles
60W05*	Yellow	Wetguard Replacement Cover and Gasket for 30 Amp Locking Box Mount Single Flush Receptacles









<sup>\*</sup>Available in black. To order, add "-B" suffix to catalog number.

# Industrial Grade Portable Outlet Boxes and Cover Plates

# **Ideal for Temporary Power Applications**

For applications ranging from industrial processing plants, to construction and maintenance, to entertainment and theater, Leviton's industrial grade portable outlet boxes will help to deliver the power you need, where you need it. Boxes are constructed of a high-performance UL Listed TPV. They maintain their integrity in most any temperature, are extremely resistant to harsh chemicals and exhibit excellent strength and resistance to fatigue.

Coverplates are constructed of Lexan®, providing great impact resistance and superior service life. And, self-closing flip-lid versions provide NEMA Type 3R enclosure protection with flip-lid closed.

Boxes are available in single and two-gang sizes, both feed-thru and pendant style. Coverplates are available in a wide range of configurations to fit just about any requirement. Plus, you can choose either high-visibility yellow (for most industrial and commercial applications) or black (for entertainment applications).



Ordering Description	s for Portable Outlet Boxes and Coverplates	Color: Yellow	Color: Black
Single-Gang Outlet Box	0.230" – 0.546" dia. Standard Depth, Pendant Style	3059-1Y <sup>2</sup>	3059-1E <sup>2</sup>
Single-Gang Outlet Box	0.230" – 0.546" dia. Standard Depth, Feed-Thru Style	3059F-1Y <sup>2</sup>	3059F-1E <sup>2</sup>
Single-Gang Outlet Box	0.230" – 0.546" dia. Extra Deep, Pendant Style	3099-1Y	3099-1E
Single-Gang Outlet Box	0.230" – 0.546" dia. Extra Deep, Feed-Thru Style	3099F-1Y	3099F-1E
Single-Gang Outlet Box	0.590" – 1.000" <sup>3</sup> dia. Extra Deep, Pendant Style	3099-2Y	3099-2E
Single-Gang Outlet Box	0.590" – 1.000"³ dia. Extra Deep, Feed-Thru Style	3099F-2Y	3099F-2E
Single-Gang Coverplate	Blank Coverplate	3054-Y	3054-E
Single-Gang Coverplate	Duplex Receptacle Coverplate	3051-Y	3051-E
Single-Gang Coverplate	Duplex Receptacle Coverplate with Weather-Resistant Flip Lid*	3056-Y	3056-E
Single-Gang Coverplate	GFCI /decora® Receptacle Coverplate	3060-Y	3060-E
Single-Gang Coverplate	GFCI /decora® Receptacle Coverplate with Weather-Resistant Flip Lid*1	3061-Y	3061-E
Single-Gang Coverplate	1.39" dia. Single Receptacle Coverplate (15A Straight Blade & Locking/20A Straight Blade Receptacles)	3052-Y	3052-E
Single-Gang Coverplate	1.39" dia. Single Receptacle Coverplate with Weather-Resistant Flip Lid*	3057-Y	3057-E
Single-Gang Coverplate	1.56" dia. Single Receptacle Coverplate (20A & 30A Locking Receptacles)	3055-Y	3055-E
Single-Gang Coverplate	1.56" dia. Single Receptacle Coverplate with Weather-Resistant Flip Lid*	3058-Y	3058-E
Two-Gang Outlet Box	0.590" – 1.000" <sup>3</sup> dia. Standard Depth, Pendant Style	3200-2Y	3200-2E
Two-Gang Outlet Box	0.590" – 1.000" <sup>3</sup> dia. Standard Depth, Feed-Thru Style	3200F-2Y	3200F-2E
Two-Gang Outlet Box	0.590" – 1.000" <sup>3</sup> dia. Angled Depth, Pendant Style	3300-2Y	3300-2E
Two-Gang Coverplate	Blank Coverplate	3265-Y	3265-E
Two-Gang Coverplate	2 - Duplex Receptacle Coverplate	3260-Y	3260-E
Two-Gang Coverplate	2 - Duplex Receptacle Coverplate with Weather-Resistant Flip Lid*	3260W-Y	3260W-E
Two-Gang Coverplate	2 - GFCI /decora® Receptacle Coverplate	3251-Y	3251-E
Two-Gang Coverplate	2 - GFCI /decora® Receptacle Coverplate with Weather-Resistant Flip Lid*1	3251W-Y	3251W-E
Two-Gang Coverplate	1 - GFCI /decora® Receptacle, 1-Blank Coverplate	3241-Y	3241-E
Two-Gang Coverplate	1 – GFCI /decora® Receptacle with Weather-Resistant Flip Lid, 1 - Blank Coverplate*1	3241W-Y	3241W-E
Two-Gang Coverplate	1 - 1.56" dia. Single Receptacle, 1 - Duplex Receptacle Coverplate	3262-Y	3262-E
Two-Gang Coverplate	1 - 1.56" dia. Single Receptacle with Weather-Resistant Flip Lid, 1 – Duplex Receptacle Coverplate with Weather-Resistant Flip Lid*	3262W-Y	3262W-E
Two-Gang Coverplate	1 - 1.56" dia. Single Receptacle, 1 - Blank Coverplate	3261-Y	3261-E
Two-Gang Coverplate	1 - 1.56" dia. Single Receptacle with Weather-Resistant Flip Lid, 1 - Blank Coverplate *	3261W-Y	3261W-E
Two-Gang Coverplate	2 – 1.56" dia. Single Receptacle Coverplate	3263-Y	3263-E
Two-Gang Coverplate	2 – 1.56" dia. Single Receptacle Coverplate with Weather-Resistant Flip Lid*	3263W-Y	3263W-E

<sup>\*</sup> NEMA Type 3R Rated 1 Tamper Resistant GFCI devices not compatible 2 GFCI devices not compatible (must use extra deep version) 3 For cable diameters smaller than .590", consult factory for options.

# dustguard®





Dustguard® plugs and connectors feature resistance to the damaging effects of dirt, dust, metal filings and other airborne particulate matter that can seriously degrade electrical performance. They share many of the superior design features of Wetguard plugs and connectors, offering a reliable source of electrical power where extended mechanical and electrical life are specified but moisture-resistance is not required.

### Features and Benefits include:

- Tongue and groove design of front module and TPV body assures tight fit and offers excellent barrier against dirt and dust
- Rubber membrane seal for secure cord grip; creates a barrier and keeps contaminants from entering the device interior
- Santoprene TPV husk exterior offers excellent resistance to cracking and fading from sunlight exposure, repels moisture and fluids and endures extreme temperature variations
- Fast-threading assembly screws, keyed wiring module and husk, self-centering strain relief clamps and deep-funneled wiring wells provide for simple and fast assembly

# 15 & 20 Amp Straight Blade & Locking Devices • 2-Pole, 3-Wire

Amp	Volt	NEMA Configuration		Plug	Connector	
Straig	ht Blade 2	Pole, 3	-Wire De	vices		
15	125	5-15	w G G	1447	1547	
15	250	6-15	<b>G</b> G	1449	1549	
Straig	ht Blade 2	Pole, 3	-Wire De	vices		
20	125	5-20	w I	1433	1533	
20	250	6-20	<b>T</b> c	1448	1548	
Lockin	g 2-Pole,	3-Wire D	evices			
15	125	L5-15	W G	2447	2547	

NEMA configuration diagrams represent plug blade configuration





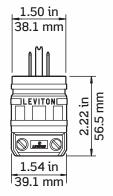


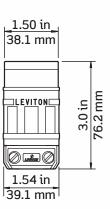


## **Dustguard Plugs and Connectors Technical Specifications**

Electrical Specifications	
Dielectric Voltage	Withstands 2000V per UL 498
Current Limiting	Full rated current
Temperature Rise	Max 30°C after 250 cycles overload at 200% of rated current
Environmental Specifications	
Flammability	Rated V-2 per UL 94 (wiring module)
Operating Temperature	-40°C to 60°C
Material Specifications	
Husk Exterior	Santoprene TPV
Wiring Module (back)	Clear Thermoplastic
Cord Clamp	Nylon
Dust Barrier	Santoprene TPV
Blades/Contacts	Solid Brass
Terminal Screws	Brass
Terminal Clamps	Galvanized Steel
Assembly Screws	Galvanized Steel

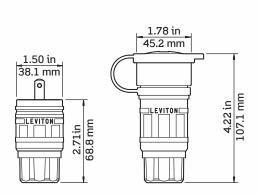
Mechanical Specifications	
Wiring Terminal Accommodation	#18 AWG to #10 AWG
Terminal ID	Brass-Hot, Green-Ground, Silver-Neutral
Cord Grip Range	.240" to .655" diameter
Product ID	Ratings and NEMA ID permanently marked on device
Standards & Certifications	
NEMA	WD-6
ANSI	C-73
UL	498
CSA	C22.2 No. 42
NOM	057



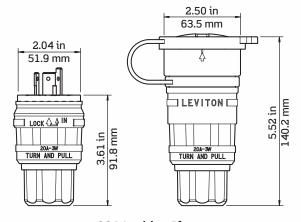




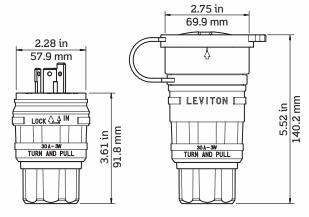
### Wetguard Plugs and Connectors Technical Specifications



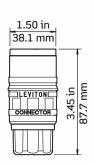
All 15A and 20A Straight Blade, All 15A and NEMA L2-20 Locking Plugs and Mating Connectors



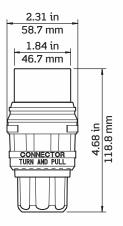
20A Locking Plugs and Connectors (Except L2-20)



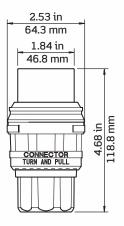
30A Locking Plugs and Connectors



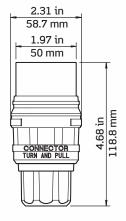
All 15A and 20A Straight Blade, All 15A and NEMA L2-20 Locking Connectors for Inlets



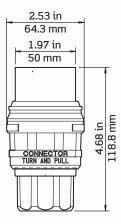
All 20A Locking 3-Wire Connectors for Inlets



All 30A Locking 3-Wire Connectors for Inlets



All 20A Locking 4-Wire and 5-Wire Connectors for Inlets



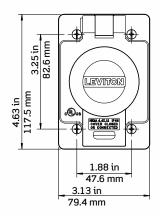
All 30A Locking 4-Wire and 5-Wire Connectors for Inlets

Electrical Speci	fications				
Dielectric Voltage		Withstands 2000V per UL 498			
Current Limiting		Full rated current			
Temperature Rise		Max 30°C after 250 cycles overload at 200% of rated current			
Environmental S	Specifications				
Flammability		Rated V-2 per UL 94 (wiring module)			
Operating Temperat	ure	-40°C to 60°C			
	Dlugg (Connect - :-	NEMA 4, 4X, 6, 6P			
5 1 5 1	Plugs/Connectors	IEC IP66, IP67			
Enclosure Ratings	Connector for	NEMA 4, 4X, 12			
	Single Inlets	IEC IP66			
Material Specifi	cations				
Husk		Santoprene TPV			
Body		Nylon			
Wiring Module		Nylon			
	Compression Nut	Nylon			
Strain Relief System	Strain Relief Clamp	Nylon			
Cyclesiii	Bushing	Santoprene TPV			
Blades/Contacts, Te	rminal Clamps	Electroless Nickel-coated Brass			
Terminal Screws		Electroless Nickel-coated Brass			
Assembly Screws		Stainless steel, non-magnetic			

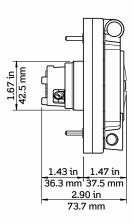
Mechanical Specifications			
Terminal Accommodation	15 Amp	#18 AWG to #10 AWG	
	20 Amp	#16 AWG to #10 AWG	
	30 Amp	#12 to #8	
Product ID		Ratings and NEMA ID permanently marked on device	
	15 Amp	.234687 diameter	
Cord Grip Range (in)	20 Amp	.375875 diameter	
	30 Amp	.625 - 1.125 diameter	
Standards & Certifications			
NEMA		WD-6	
ANSI		C-73	
UL		498	
CSA		C22.2 No. 42	
NOM		#057	

For Fed Spec information, please consult the factory for details.

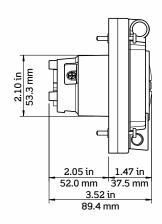
### Wetguard Inlets and Outlets Technical Specifications



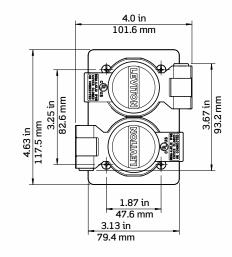
All Single Inlets and Outlets



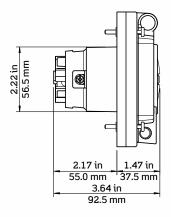
All 15A and 20A Straight Blade, 15A and NEMA L2-20, Locking Single Inlets and Outlets



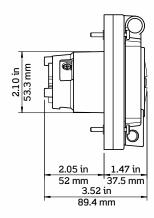
All 20A 3-Wire Locking Single Inlets and Outlets



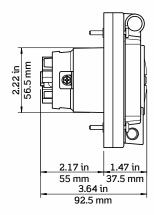
**All Duplex Outlets** 



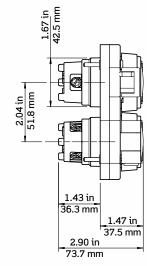
All 20A, 4- and 5-Wire Locking Single Inlets and Outlets



All 30A, 3-Wire Locking Single Inlets and Outlets



All 30A, 4- and 5-Wire Locking Single Inlets and Outlets



**All Duplex Outlets** 

Electrical Specifications			
Dielectric Voltage	Withstands 2000V per UL 498		
Current Limiting	Full rated current		
Temperature Rise	Max 30°C after 250 cycles overload at 200% of rated current		
Environmental Specifications			
Flammability	Rated V-2 per UL 94 (wiring module)		
Operating Temperature	-40°C to 60°C		
	NEMA 4, 4X, 12		
Enclosure Ratings	IEC IP66		
Material Specifications			
Cover/Lid	Valox PBT		
Wiring Module Mounting Cup	Valox PBT		
Wiring Module	Nylon		
Cover Gasket	Santoprene TPV		
Torsion Spring Mechanism	Stainless Steel		
Blades/Contacts, Terminal Clamps	Electroless Nickel-coated Brass		
Terminal Screws	Electroless Nickel-coated Brass		
Mounting & Assembly Screws	Stainless steel, non-magnetic		

Mechanical Specifications			
	15 Amp	#18 AWG to #10 AWG	
Terminal Accommodation	20 Amp	#16 AWG to #10 AWG	
	30 Amp	#12 AWG to #8 AWG	
Product ID		Ratings and NEMA ID permanently marked on device	
Standards & Certifications			
NEMA		WD-6	
ANSI		C-73	
UL		498	
CSA		C22.2 No. 42	
NOM		#057	

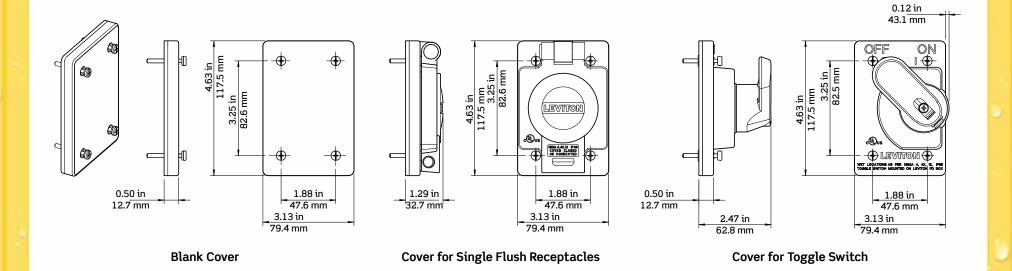


## **Wetguard Covers Technical Specifications**

Material Specifications			
Cover/Lid	Valox PBT		
Torsion Spring Mechansim (Flip Lids)	Stainless Steel		
Gasket	Santoprene TPV		
Actuator Handle (Switch Cover)	Valox PBT		
Actuator Spring (Switch Cover)	Zinc-plated music wire		
Mounting Screws	Stainless Steel		

Environmental Specifications		
Enclosure Ratings	NEMA 4, 4X, 12	
	IEC IP66	
Standards & Certifications		
UL	498	
CSA C22.2 No. 42		
NOM*	#057	

<sup>\*</sup> For Cover for Toggle Switch Only



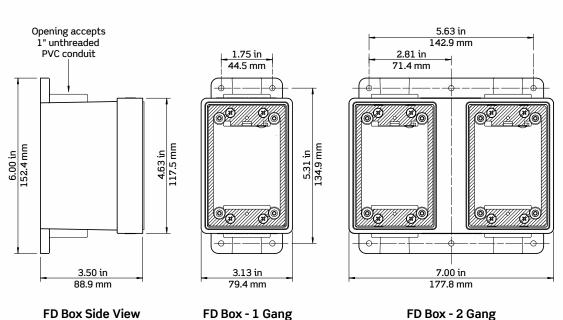
## Wetguard FD Boxes Technical Specifications

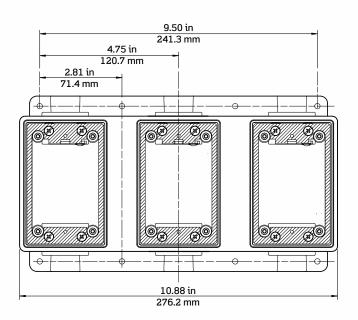


Material Specifications	
Box	Rigid PVC
Reducers/Plugs	Non-Threaded Rigid PVC
Frame (2- and 3-gang)	Valox PBT
Gasket (2- and 3-gang)	Santoprene TPV
Threaded Inserts	Brass
Mounting Plate	Stainless Steel
Grounding Wire Green #12 AWG stranded copper	
Box Volume	
One-Gang	26.0 cu in/426 cu cm
Two-Gang	67.3 cu in/1103 cu cm
Three-Gang	109.1 cu in/1788 cu cm

Environmental Specifications		
Enclosure Ratings*	NEMA 4, 4X, 12	
	IEC IP66	
Standards & Certifications		
cULus	514C	
NOM	#057	

<sup>\*</sup> with cover closed or connected





FD Box - 2 Gang

FD Box - 3 Gang

### **Technical Reference**



### **Enclosure Classifications**

Enclosures serve the dual purpose of protecting personnel from incidental contact with the enclosed electrical equipment and protecting the enclosed equipment against specified environmental conditions. Enclosures are rated for use in specific environmental conditions by NEMA, UL, CSA and the IEC. The rating systems most often cited are the NEMA Enclosure Type Numbers as defined in NEMA Standards Publication 250 (and corresponding UL/CSA designations) and the IEC Enclosure Classification Designation as defined in the International Standard IEC 60529 - Degrees of protection provided by enclosures (IP Code).

### **IEC Enclosure Classifications**

The International Electrotechnical Commission (IEC) is an international standards organization that prepares and publishes International Standards for all electrical, electronic and related technologies. IEC 60529 classifies the degrees of protection provided against the intrusion of solid objects (including body parts like hands and fingers), dust, accidental contact, and water in electrical enclosures.

	IEC 60529 - IP Suitability Ratings				
First Number - Degree of Access to Hazardous Parts		Second Number - Degree of Protection From Water Ingress			
Level	Ingress Limit	Effective Against	Level	Ingress Limit	Effective Against
0	_	No protection against contact and ingress of objects	0	_	No protection against water ingress
1	≥ 50 mm diameter	Any large surface of the body, such as the back of a hand, but no protection against deliberate contact with a body part	1	Dripping water	Dripping water (vertically falling drops) shall have no harmful effect
2	≥ 12.5 mm diameter	Fingers or similar objects	2	Dripping water when tilted up to 15°	Vertically dripping water shall have no harmful effect when the enclosure is tilted at an angle up to 15° from its normal position
3	≥ 2.5 mm diameter	Tools, thick wires, etc.	3	Spraying water	Water falling as a spray at any angle up to 60° from the vertical shall have no harmful effect
4	≥ 1 mm diameter	Most wires, screws, etc.	4	Splashing water	Water splashing against the enclosure from any direction shall have no harmful effect
5	Dust protected	Ingress of dust is not entirely prevented, but it must not enter in sufficient quantity to interfere with the satisfactory operation of the equipment	5	Water jetting	Water projected by a nozzle (6.3 mm) against enclosure from any direction shall have no harmful effects
6	Dust-tight	No ingress of dust	6	Powerful water jetting	Water projected in powerful jets (12.5 mm nozzle) against the enclosure from any direction shall have no harmful effects
			7	Temporary immersion (up to 1 m)	Ingress of water in harmful quantity shall not be possible when the enclosure is immersed in water under defined conditions of pressure and time
			8	Continuous immersion	The equipment is suitable for continuous immersion in water under conditions which shall be specified by the manufacturer

### **NEMA, UL, and CSA Enclosure Classifications**

NEMA, UL, and CSA are standard writing organizations commonly recognized in North America. Their ratings are based on similar application descriptions and expected performance. UL and CSA both require enclosure testing by qualified evaluators. NEMA does not require independent testing and leaves compliance completely up to the manufacturer. Below is a partial listing of the NEMA/UL/CSA.

Rating	NEMA Standard 250	UL 50	CSA Standard C22.2 No 94
Type 1	Indoor use to provide a degree of protection against contact with the enclosed equipment; in locations where unusual service conditions do not exist.	Indoor use to provide a degree of protection against contact with the enclosed equipment and against a limited amount of falling dirt.	General purpose enclosure. Protects against accidental contact with live parts.
Type 2	Indoor use to provide a degree of protection against contact with the enclosed equipment and against limited amounts of falling water and dirt.	Indoor use to provide a degree of protection against limited amounts of falling water and dirt.	Drip proof enclosure same as Type 1; indoor use to provide a degree of protection against dripping and light splashing of non-corrosive liquids and falling dirt.
Туре 3	Indoor or outdoor use to provide a degree of protection against windblown dust, rain and sleet; undamaged by the formation of ice on the enclosure (not sleet proof).	Indoor or outdoor use to provide a degree of protection against windblown dust, rain and sleet; undamaged by the formation of ice on the enclosure.	Indoor or outdoor use; provides a degree of protection against rain, snow, and windblown dust; undamaged by the external formation of ice on the enclosure.
Type 3R	Indoor or outdoor use to provide a degree of protection against falling rain and sleet; undamaged by the formation of ice on the enclosure.	Indoor or outdoor use to provide a degree of protection against falling rain and sleet; undamaged by the formation of ice on the enclosure.	Weather proof enclosure; indoor or outdoor use to provide a degree of protection against rain or snow; undamaged by the external formation of ice on the enclosure.
Type 3S	Indoor or outdoor use to provide a degree of protection against falling dirt, rain, sleet, snow, and windblown dust; and in which the external mechanism(s) remain operable when ice laden.	Indoor or outdoor use primarily to provide a degree of protection against rain, sleet, windblown dust and to provide for operation of external mechanisms when ice laden.	Weather proof enclosure; indoor or outdoor use to provide a degree of protection against rain or snow; undamaged by the external formation of ice on the enclosure surface.
Type 4	Indoor or outdoor use primarily to provide a degree of protection against windblown dust and rain, splashing water, and hose directed water; undamaged by the formation of ice on the enclosure.	Indoor or outdoor use to provide a degree of protection against falling rain, splashing water, and hose-directed water; undamaged by the formation of ice on the enclosure.	Indoor or outdoor use; provides a degree of protection against rain, snow, windblown dust, splashing and hose-directed water; undamaged by the external formation of ice on the enclosure.
Type 4X	Indoor or outdoor use primarily to provide a degree of protection against corrosion, windblown dust and rain, splashing water, and hose–directed water; undamaged by the formation of ice on the enclosure.	Indoor or outdoor use to provide a degree of protection against falling rain, splashing water, and hose-directed water; undamaged by the formation of ice on the enclosure; resists corrosion.	Indoor or outdoor use; provides a degree of protection against rain, snow, windblown dust, splashing and hose-directed water; undamaged by the external formation of ice on the enclosure; resists corrosion.
Туре 6	Indoor or outdoor use where occasional submersion is encountered, limited depth; undamaged by the formation of ice on the enclosure.	Indoor or outdoor use to provide a degree of protection against entry of water during temporary submersion at a limited depth; undamaged by the external formation of ice on the enclosure.	Indoor or outdoor use; provides a degree of protection against the entry of water during temporary submersion at a limited depth. Undamaged by the external formation of ice on the enclosure; resists corrosion.
Туре 6Р	Indoor or outdoor use to provide a degree of protection against the entry of water during prolonged submersion at a limited depth.	Indoor or outdoor use to provide a degree of protection against the entry of water during prolonged submersion at a limited depth.	No CSA equivalent.
Type 12	Indoor use to provide a degree of protection against dust, falling dirt and dripping non-corrosive liquids - No knockouts.	Indoor use to provide a degree of protection against dust, falling dirt and dripping non-corrosive liquids - No knockouts.	Indoor use to provide a degree of protection against circulating dust, lint, fibers, dripping and light splashes of non-corrosive liquids.
Type 12K	Enclosures with knockouts are intended for indoor use primarily to provide a degree of protection against dust, falling dirt, and dripping non-corrosive liquids.	Indoor use to provide a degree of protection against dust, dirt, dripping water, and external condensation of non-corrosive liquids. Knockouts located in the top or bottom walls, or both.	Indoor use to provide a degree of protection against circulating dust and lint; dripping and light splashing of non-corrosive liquids; provided with knockouts.
Type 13	Indoor use to provide a degree of protection against lint, dust, seepage, external condensation and spraying of water, oil and non-corrosive coolant.	Indoor use to provide a degree of protection against dust and spraying of water, oil and non-corrosive coolants.	Indoor use to provide a degree of protection against circulating dust, lint, fibers, seepage and spraying of non-corrosive liquids including oils and coolants.

### **Technical Reference** (continued)

### **Comparing North American and International Enclosure Classifications**

NEMA Standard 250 is a product standard that addresses construction and performance elements of the enclosure itself, along with its ability to protect persons from contacting hazardous components inside and against solid object and water ingress. IEC 60529 is NOT a product standard, and only covers the enclosures ability to protect persons from contacting hazardous components inside the enclosure, as well as from solid object and water ingress. As a result, there is not a direct correlation between the two classifications. Additionally, if the requirement for an enclosure Type is specified, an enclosure with just an IP rating cannot be substituted. However, while NEMA Type ratings meet and exceed the test requirements of associated IEC classifications, the table below shows the comparative relationship between the two ratings (as outlined in the NEMA whitepaper: A Brief Comparison of NEMA 250 and IEC 60529).



NEMA Enclosure Type Number	IEC Enclosure "IP" Designation
1	20
2	22
3	55
3R	24
3S	55
4 and 4X	66
5	53
6	67
6P	68
12 and 12K	54
13	54

Note: This table cannot be used to convert from IEC classifications to NEMA types

### **Testing Standards**

In applications such as processing plants and industrial marinas, electrical devices are frequently exposed to high pressure water streams, temporary immersion in water and corrosive environments (such as salt air). It is imperative that the electrical connectors are able to withstand the rigors of such environments.

Leviton Wetguard devices are tested to and exceed IEC and UL watertight and weatherproof standards. These independent tests have defined parameters as noted in the text that follows:

### **IEC IP Water Penetration Test:**

Water is sprayed from a 12.5 millimeter (.5 inches) diameter nozzle from a distance of 3 meters (10 feet) at a rate of 100 liters (26 gallons) per minute on a joined plug and connector. The water spray is directed at the connector/plug joint and cable entries. Additionally, parts are submerged in water 1 meter (3 feet) deep for 30 minutes.

Result: Wetguard Plugs and Connectors are rated to IP67 when connected.

#### **UL NEMA Water Penetration Test:**

Water is sprayed from a 25 millimeter (1 inch) diameter nozzle from a distance of 3.5 meters (12 feet) at a rate of 240 liters (65 gallons) per minute on a joined plug and connector. The water spray is directed at the connector/plug joint and cable entries. Additionally, parts are submerged in water 1.8 meters (6 feet) deep for 24 hours and subjected to a salt spray (fog) for 200 hours.

Result: Wetguard Plugs and Connectors are rated to NEMA 4, 4X, 6, and 6P when connected.



Leviton Manufacturing.

© 2013 Leviton Manufacturing Co., Inc. All rights reserved. Santoprene is a registered trademark of Exxon Mobil. Lexan and Valox are registered trademarks of SABIC Innovative Plastics. Decora, Dustguard, and Wetguard are a registered trademarks of

### Visit our Website at: www.leviton.com/industrial email: industrial@leviton.com

Lago Tana 43, Col. Huichapan, Miguel Hidalgo, CP 11290 México DF Telephone: (+52) 55-5082-1040 • Fax: (+52) 55-5386-1797 • www.leviton.com.mx

### Leviton S. de R.L. de C.V.

165 Hymus Blvd, Pointe-Claire, QC H9R 1E9 Telephone: 1-800-469-7890 • Fax: 1-800-563-1853

### Leviton Manufacturing of Canada, Ltd.

201 N Service Rd, Melville, NY 11747 Telephone: 1-800-323-8920 • Fax: 1-800-832-9538 Tech Line (8:30AM-7:00PM E.S.T. Monday-Friday): 1-800-824-3005

### Leviton Manufacturing Co., Inc.